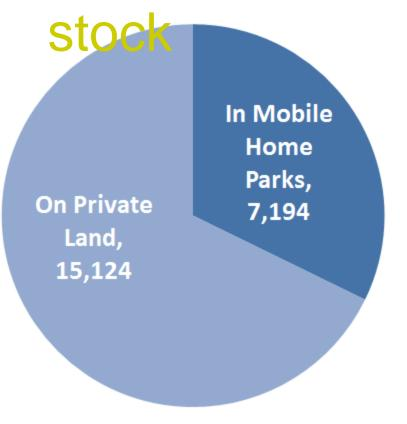
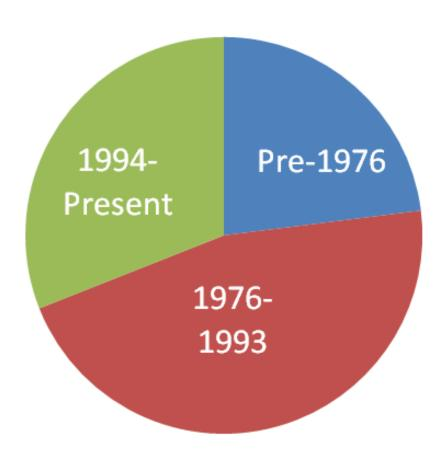
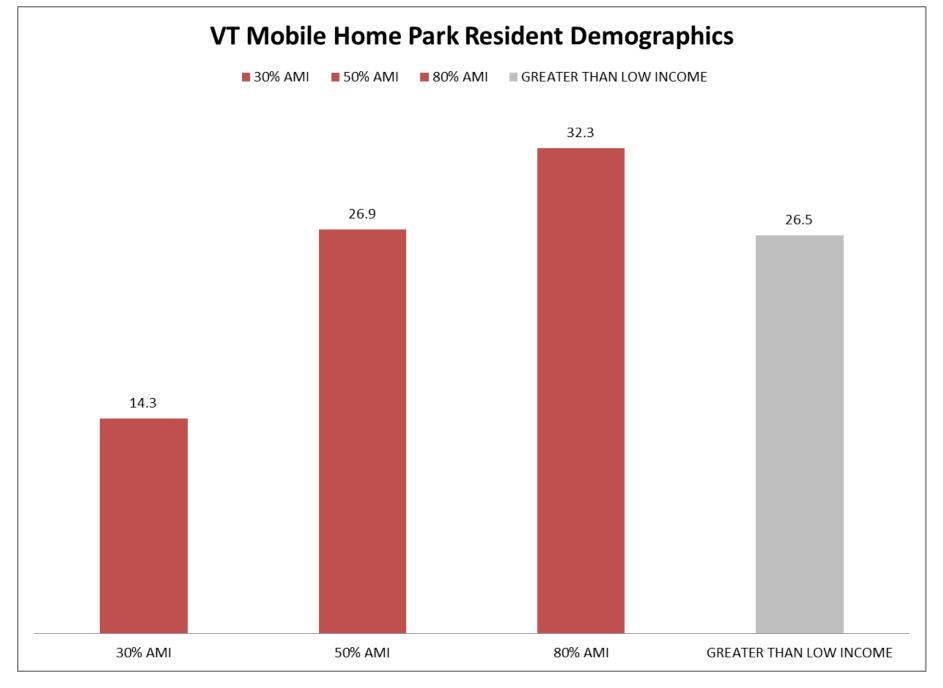
modular housing innovation



vermont's manufactured housing







Source: Baker, D., Hamshaw, K., and Woodward, S. 2011 UVM Survey of 363 residents in 127 VT mobile home parks

High Performance Home on Purchased Land		
Median Lot Cost	\$ 55,000	
Site Work and Foundation	\$ 47,775	
VerMod Home Cost	\$107,000	
Total Price	\$209,775	
Income Req'd to Afford Home*	\$ 62,641	







High Performance Home in Mobile Home Park			
Average Monthly Lot Rent	\$ 310		
Site Work and Foundation	\$ 24,275		
VerMod Home Cost	\$107,000		
Total Price	\$131,585		
Income Req'd to Afford Home*	\$ 39,476		







existing manufactured



existing manufactured



existing manufactured housing



manufactured versus stick built homeowners

more of their household income spent on energy

as much spent per square foot for energy

50% more LIHEAP assistance per square foot

new manufactured

Ta<mark>տիլ Ֆիրդթ</mark>in Binghamton, NY with Propane Heating

28'x60' (double section home	ENERGY STAR	Non-ENERGY STAR*
Envelope	Wall insulation	R-19	R-13
	Floor insulation	R-33	R-22
	Roof insulation	R-33	R-30
	Window U-value	0.35	0.59
	Window SHGC (max)	0.55	No requirement
	Air leakage (max)	7.0 ACH ₅₀	No requirement
Heating and cooling	Heating efficiency (Propane heat)	0.90 AFUE	0.80 AFUE
	Cooling efficiency	13.0 SEER	13.0 SEER
	Thermostat	Programmable	No requirement
	Duct leakage (max)	5%	No requirement
	Crossover duct insulation	R-8	R-4
	Water heater efficiency	0.91 EF	0.88 EF
Annual heating, cooling and water heating cost		\$2,764	\$3,644
Savings	with ENERGY STAR	\$880	

^{*} These are typical home specifications only; specifications of actual homes will vary.

catalyst to

"Tropica Storm rene:
Irene Spares Big Cities, but
Vermont Sees Huge
Floods"

Huffington Post

"Raging Water in Vermont From Hurricane Irene"

Weather Channel



USAToday.com

- 438 mobile homeowners were eligible for FEMA assistance
- 129 mobile homes required complete demolition or removal

vermont's comprehensive energy plan

.... a goal of having 30% of new buildings built to net-zero design standards by 2020 & 100% by 2030.

high performance home approach



vermont's mobile home parks





rocket science?



it is **not** rocket science to design and build an affordable high performance net zero home in our climate.

PMa

the high performance home

these houses may look different from each other, but they have the same components regardless of their economic and aesthetic requirements......



vermod -high performance modular home



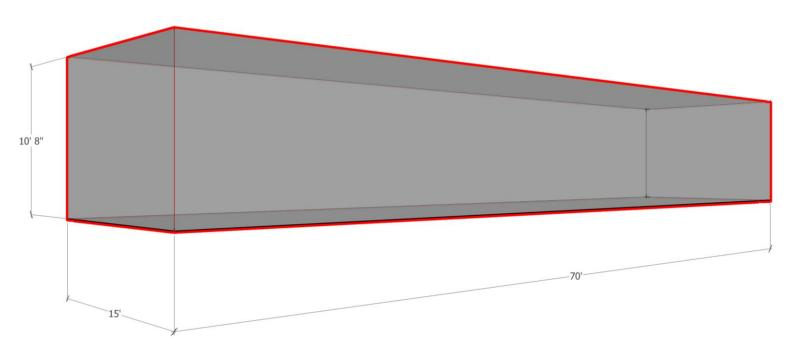
passive house

pill-maharam architects


from the factory down the road








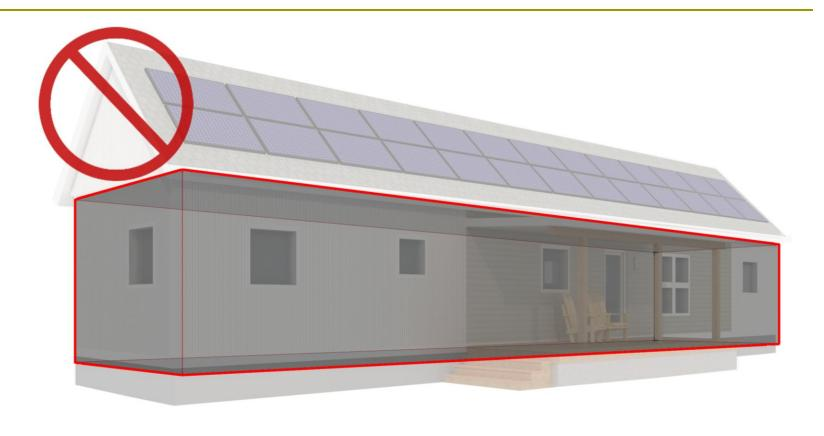


















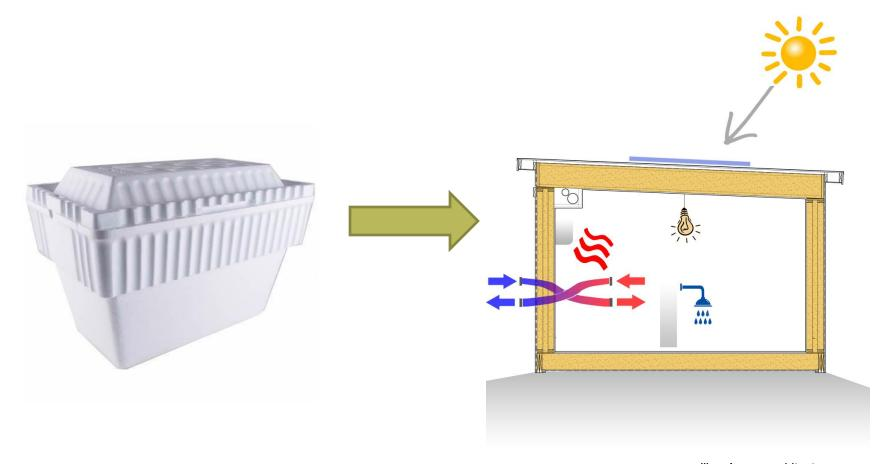




Setting the Vermod in place





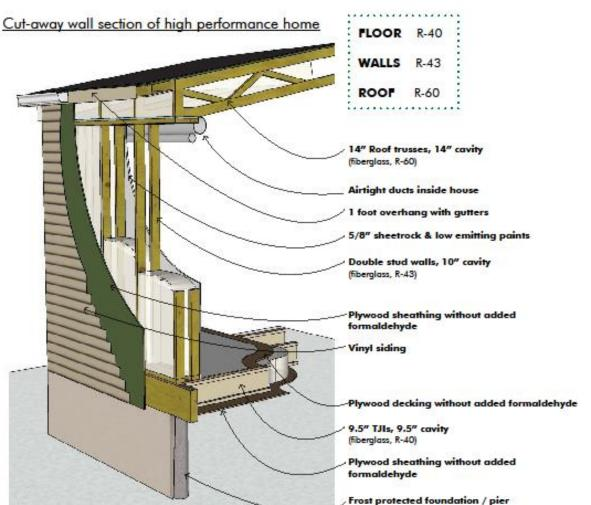


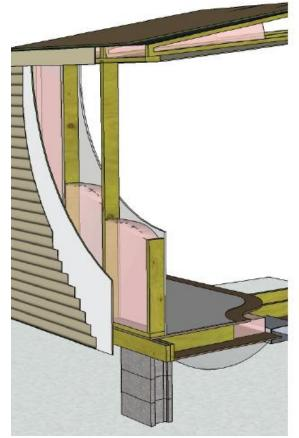


high performance envelope

VS.

a typical mobile home





pill-maharam architects



Pai

efficient mechanical and electrical systems

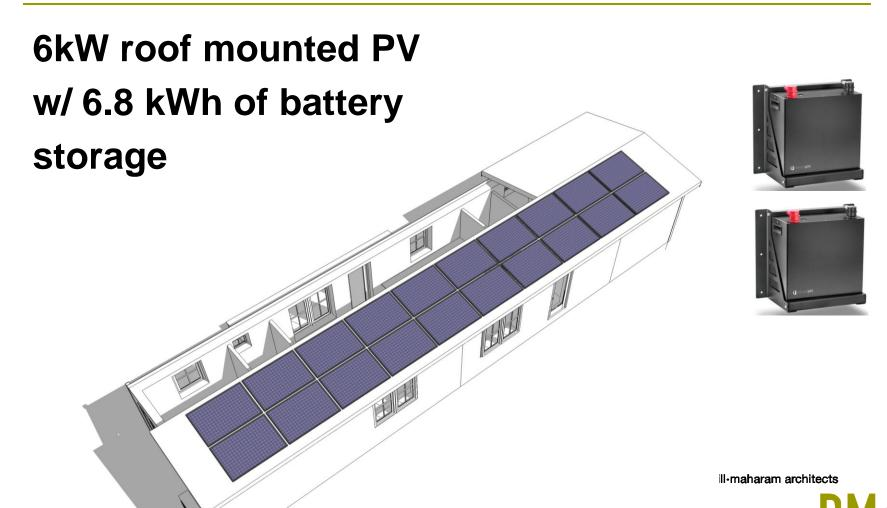


- led lighting
- energy star appliances
- washer and condensing dryer
- cold climate heat pump "minisplit" heat pump water heater
- CERV Conditioning Energy Recovery Ventilator

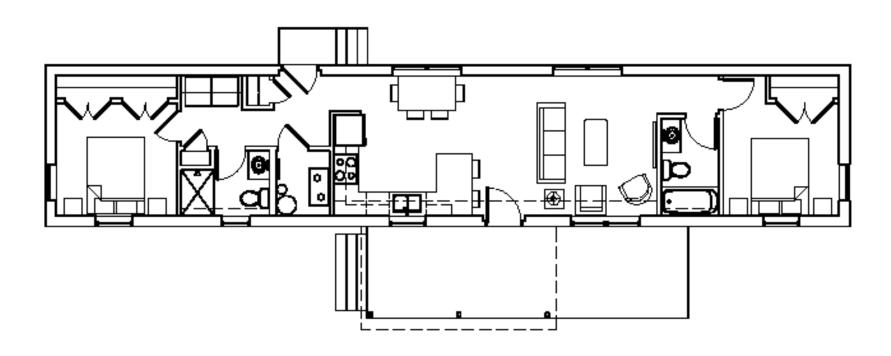


pill-maharam architects

PMa



original 2 bed 2 bath plan





"traditional" and "modern" design





pill-maharam architects

PMa

interiors





interiors





pill-maharam architects



interiors







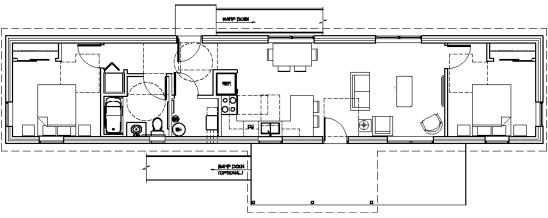
exterior



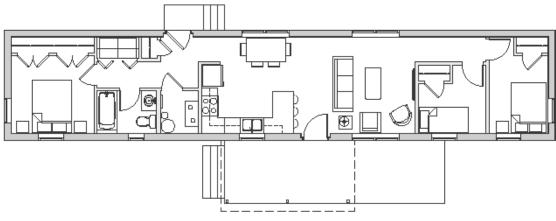


plans

2 bed 1 bath ADA compliant

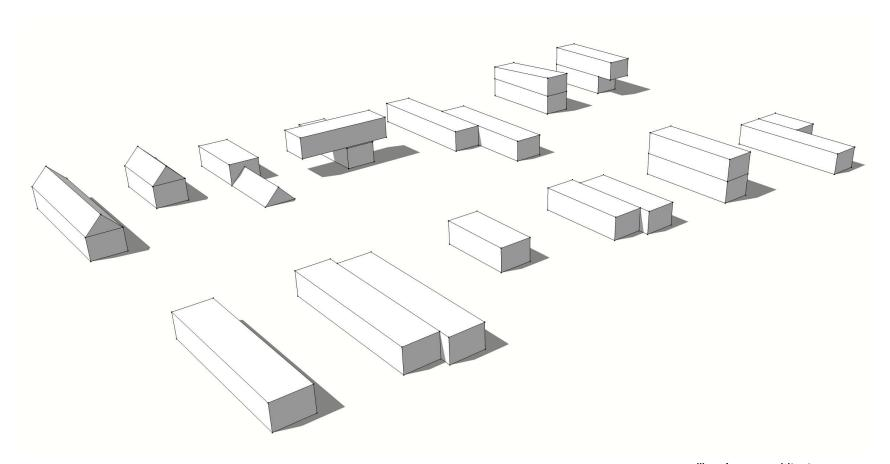


3 bed 1 bath



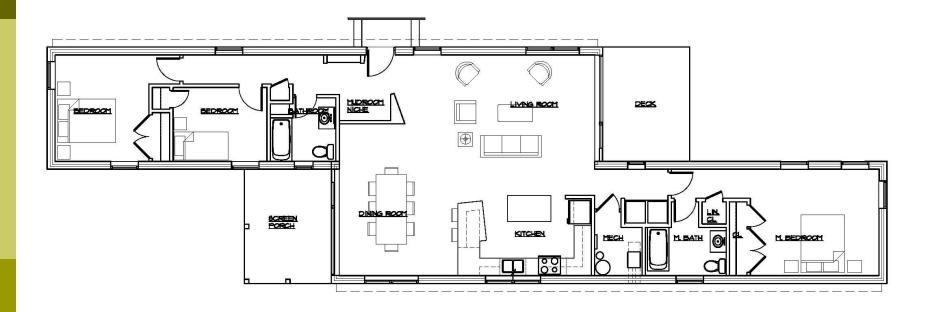


flexibility





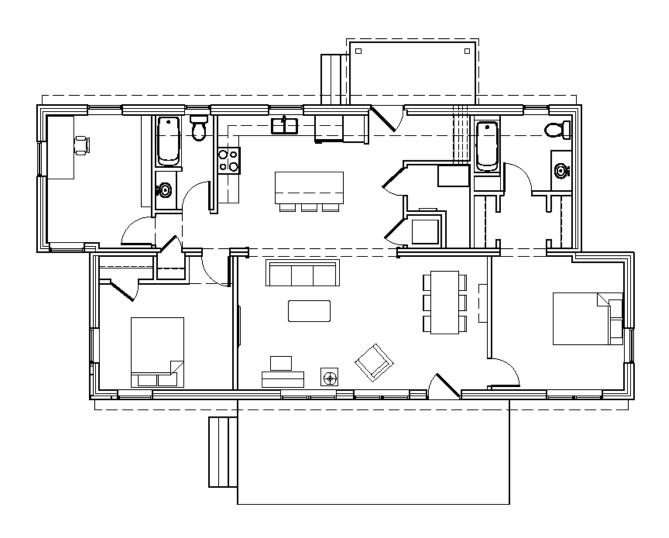
custom "double wide"



pill·maharam architects



custom "double wide"



pill-maharam architects



custom "double wide"

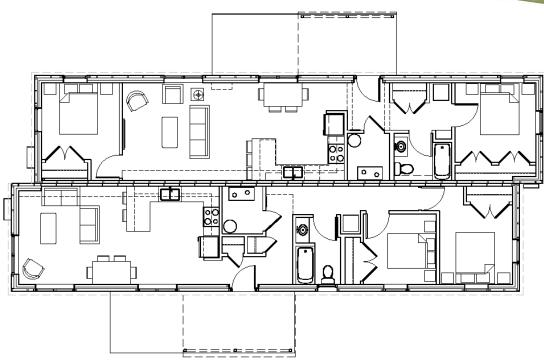


pill-maharam architects



McKnight lane duplexes - waltham, vt





pill-maharam architects

PMa

McKnight lane duplexes - waltham, vt




pill-maharam architects



on the boards and the future







pill-maharam architects

PMa















ProPink L77:

R-4.3/inch 1.8/lbs per cuft

Cellulose:

R-3.6/inch 3.5-4/lbs per cuft


~6,000lbs

Floor, Walls & Roof Dense-Packed with Fiberglass




Air barrier transitions and vented roof assembly



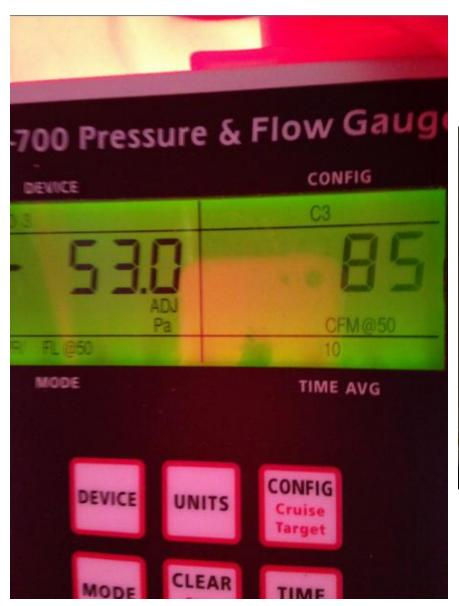








Air Tightness <1 ACH50





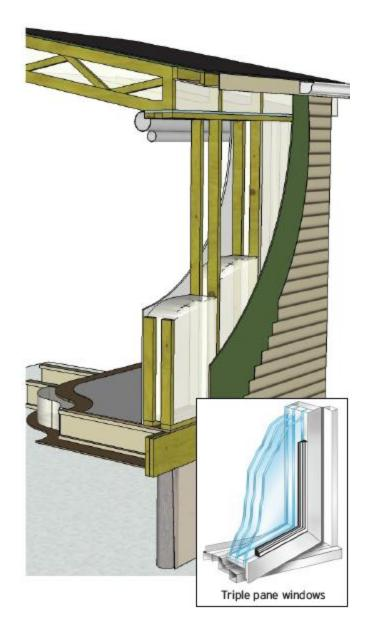
Accessing the Belly



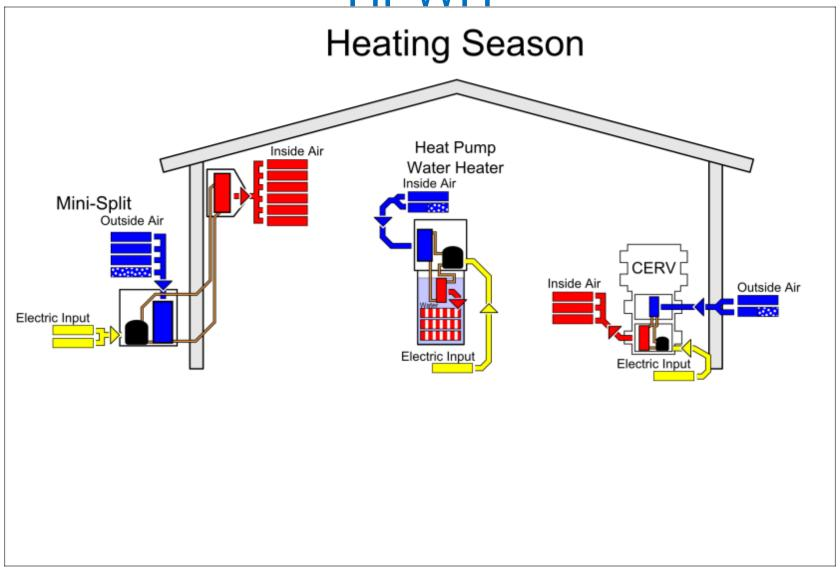
Accessing the Belly



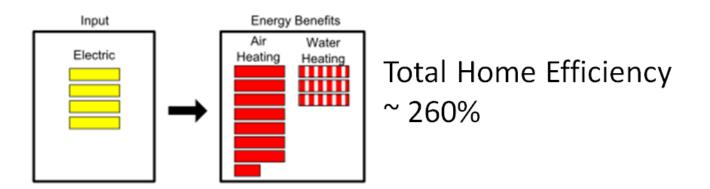
Certification Requirements	Efficiency Vermont Certified: Base Level*	Efficiency Vermont Certified: High Performance Level		
Energy Code Compliance	Meet Vermont energy code and file RBES certificates			
Foundation Wall Insulation— Minimum R-Value	R-15 continuous or R-20 cavity	R-30		
Slab Edge Insulation (when within 12" finished grade)	R-15 Must extend a total of 4 ft. vertical or horizontal	R-30: slab on grade R-20: unheated fully below grade Footing: ≥ R-8		
Insulation Under Slab	R-15 under heated slab only	R-20: unheated below grade R-30: unheated on grade R-30: all heated slabs		
Floor Insulation (exposed)	R-38 or R-30 + R-5 continuous	R-40		
Wall Insulation (above grade & band joist)— Minimum R-Value	R-20 cavity or R-13 cavity + R-10 continuous	uous R-40		
Ceiling Insulation (flat & sloped) – Minimum R-Value	R-49 sloped R-60 flat	R-60		

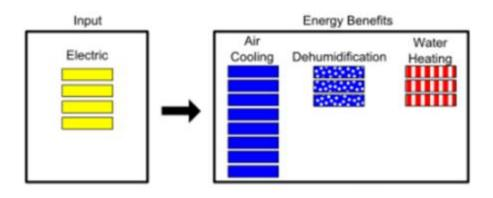


Cold Climate Heat Pump - CERV - HPWH



Cold Climate Heat Pump - CERV - HPWH




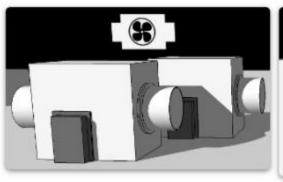


Total Home Efficiency ~350%


All Electric, High Efficiency HVAC



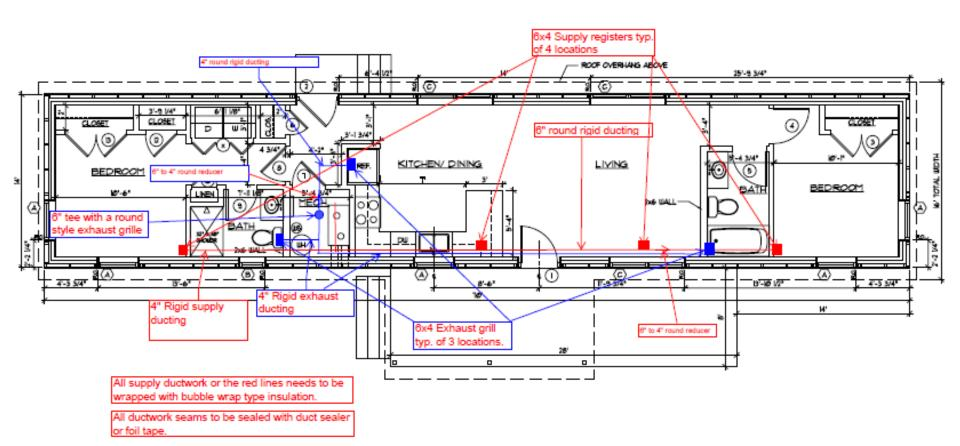




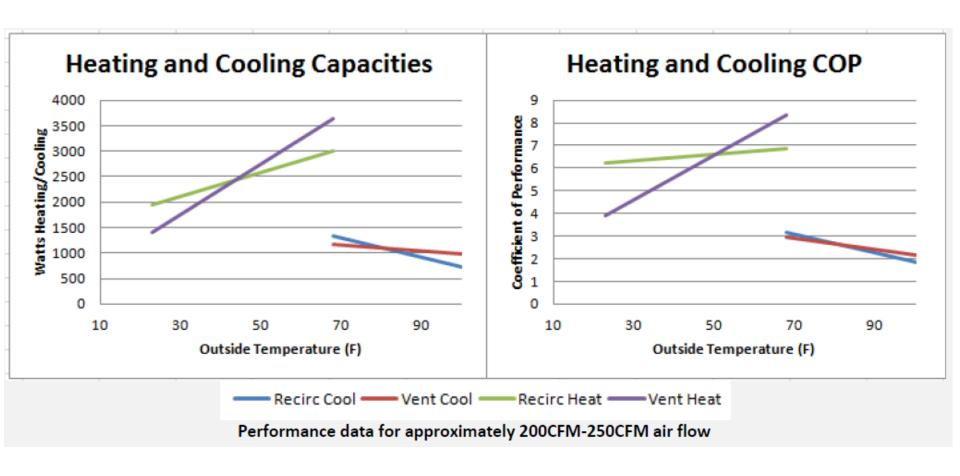


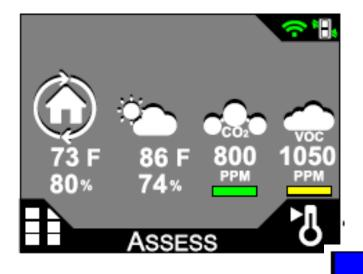


Duct Design



Conditioning Energy Recovery Ventilator - CERV

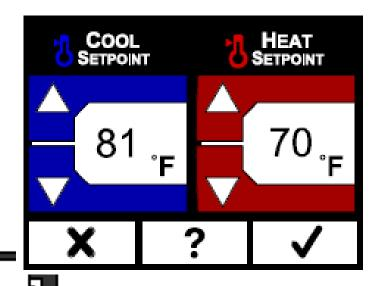





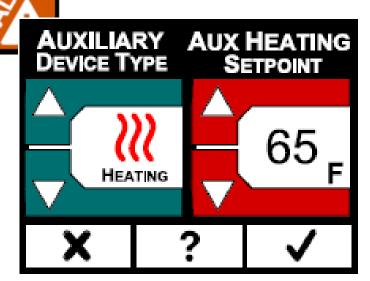
CERV Controller

HOME

C E R 🇸







Heat Pump Hot Water Heater

1ST HOUR RATING (GAL) BY MODE

EFFICIENCY HYBRID ELECTRIC

42.1 67.5 59.1





		ENERGY FACTOR BY MODE		
MODEL	GALLON CAPACITY	EFFICIENCY	HYBRID	ELECTRIC
SHPT-50	50	2.78	2.75	0.89





50 GALLON GEOSPRING HYBRID ELECTRIC WATER HEATER GEH50DFEJSR

- 50 Gallon Capacity
- 3.2 Energy Factor
- Abundant Hot Water with 67 gallons first-hour delivery
- Electronic controls with 4 operating modes including a vacation setting
- Limited 10 year warranty

Primary Heating and Cooling

> Fujitsu 9RLS3h



Primary Heating and Cooling

Mitsubishi

Heating at 5° F

			EMERCYSTAN
Model Name		Indoor Unit	MSZ-FH09NA
Model Name		Outdoor Unit	
Cooling *1	Rated Capacity	Btu/h	9,000
	Capacity Range	Btu/h	2,800-9,000
	Rated Total Input	W	560
	Energy Efficiency	SEER	30.5
	Moisture Removal	Pints/h	0.6
	Sensible Heat Factor	Sensible Heat Factor	
Heating at 47° F *2	Rated Capacity	Btu/h	10,900
	Capacity Range	Btu/h	1,600 - 18,000
	Rated Total Input	W	710
	HSPF (IV)	Btu/h/W	13.5
Heating at 17° F *3	Rated Capacity	Btu/h	6,700
	Rated Total Input	W	600
	Maximum Capacity	Btu/h	12,200

Btu/h

Fujitsu

High Performance Heating

Maximum Capacity

Heating capacity at low outdoor temperatures was improved by adopting a large heat exchanger and a high capacity compressor. Standard rated heating capacity is maintained down to 3°F. RLS3H models will deliver more than 73% of rated heating capacity at -15°F.

0.000
9,000
3,100~12,000
12,000
3,100~22,000
14.0
33.0
18.0
14~115 (-10~46)
-15~75 (-26~24)

10,900



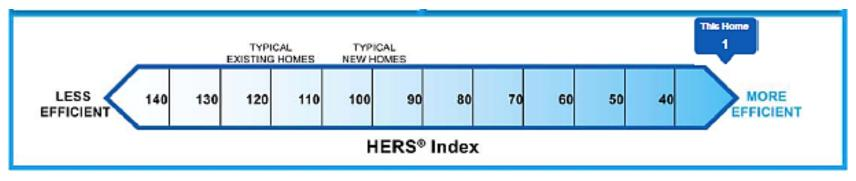






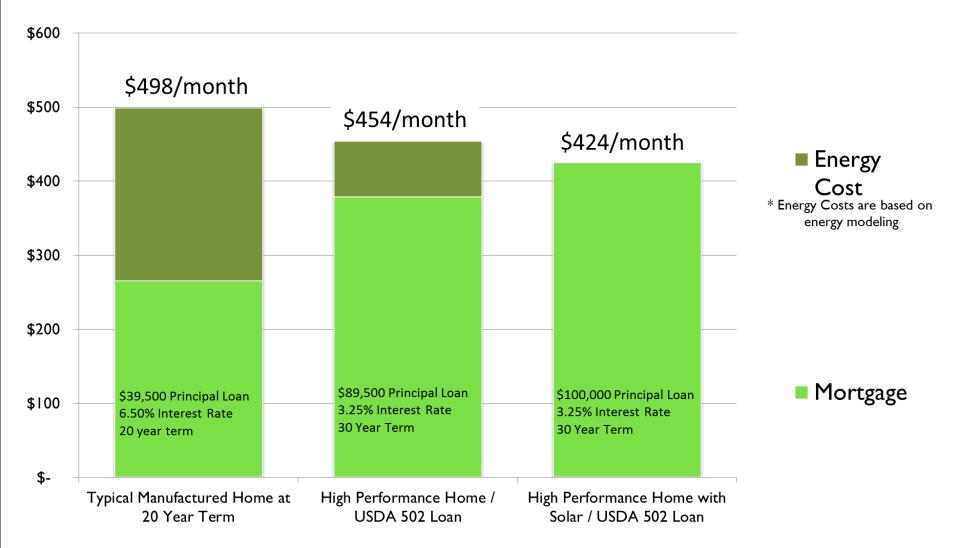








Monthly Cost Comparison



Sample Cost Comparison

	Typical Manufactured	l Home	VERMOD Home
Factory Home	\$	56,000 \$	109,500
Ste Work	\$	16,500 \$	16,500
Delivery & Set	\$	2,000 \$	7,000
Solar Package - 6kW		\$	10,500
VHFA Tax Credit	\$ (35,000) \$	(35,000)
Efficiency Vermont Incentive		\$	(8,500)
Purchase Price	\$	39,500 \$	100,000
Annual Energy Cost	\$	2,800 \$	-
Down Payment	\$	3,950 \$	2,500
Interest Rate	6.50%		3.25%
Term	20		30



Thank you.