

Northeast Sustainable Energy Association Provider Number G338

Commercial Buildings Can Go Passive: New Build & Retrofit Examples

Andrew Peel & Stephen Lynch November 3, 2016



#### Learning Objectives

At the end of this course, participants will be able to:

- 1. Outline Passive House methodology and how commercial building methodology may differ from residential.
- Describe specific examples of applying Passive House in new build and retrofit scenarios.
- 3. List critical HVAC systems and enclosure attributes
- 4. Outline process impediments and strategies to overcome them.

#### **Project Background**

- Client: Manufacturer of health products
- Building: Production facility and staff offices
- TFA:1,400m<sup>2</sup> (15,000 ft<sup>2</sup>)
- Location: Central Ontario
- Design Temp: -27°C (-17°F)



Cold Climate Passive House Production Facility

#### **Project Requirements/Goals**

- Business: Serve the current and future needs of a fast growing business
- Well-being: Healthy, comfortable environment for staff
- Longevity: Lifespan of 7 generations!
- Sustainability: LEED or Passive House

#### **Cold Climate Overview**


#### Cold temperatures

- Every decision matters more
- Airtightness has huge impact
- Defrost, (low) humidity become problematic
- Design temps influence functionality of equipment
- Product Availability
  - No local manufacturer of cold climate products
  - Very few on EU market
  - Some EU companies won't export

#### **Building Design**

- **Design:** 3 storeys plus walk-out basement
- Compact Form
- Rational use of glazing
  - South: 25%
  - Other: 9-14%

#### North Facade



Cold Climate Passive House Production Facility

#### Massing

- Balance between daylight, solar gain, thermal, comfort, cost
- Glazing between offices enhances daylight
- Repeated window sizes
- Optimized shading elements

#### South Facade



# Shading

Substantial south shading



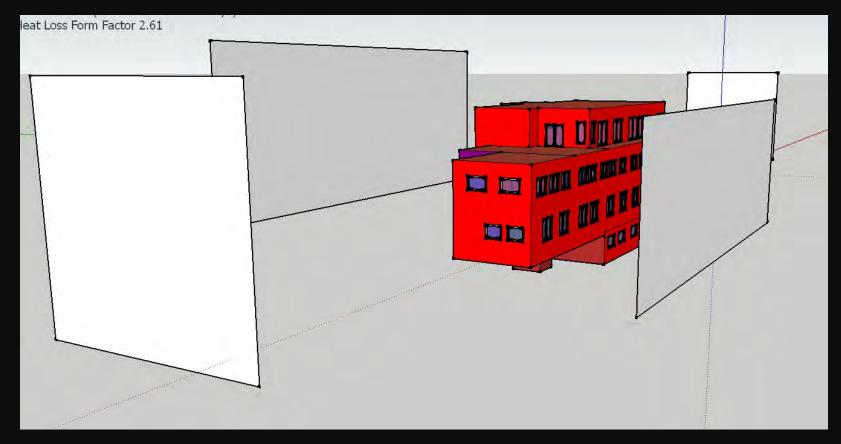


Cold Climate Passive House Production Facility

10

# Shading

- Substantial south shading
  - Basement window winter reduction factor = 21%

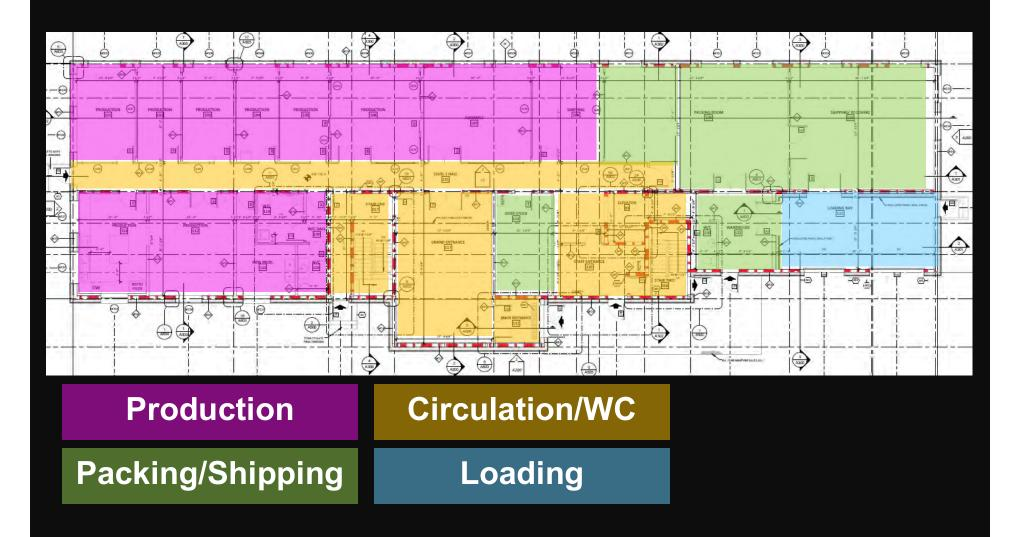


#### **Floor Plans**

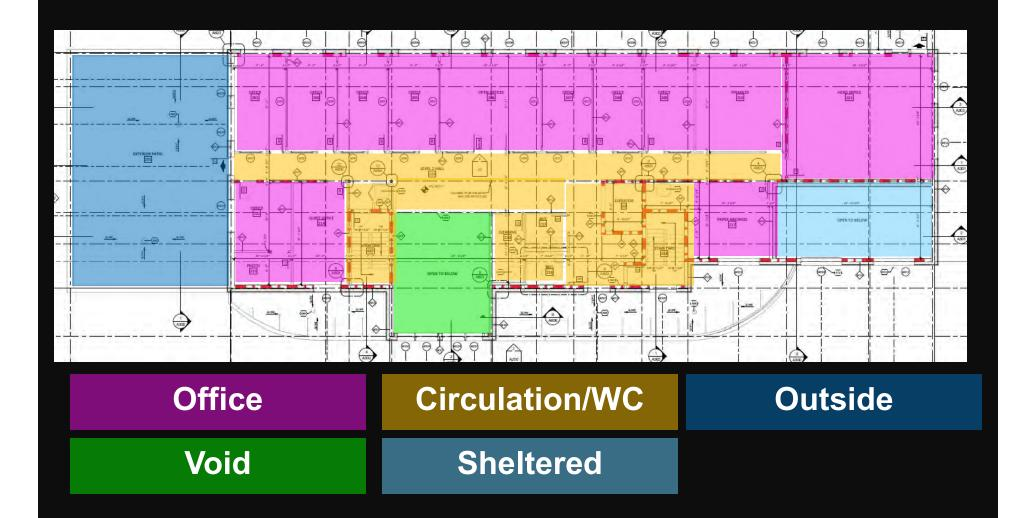
#### Rooms grouped by use

- Basement
  - Storage, M&E rooms
- Ground
  - Production, packing, shipping
- Second
  - Office
- Third
  - Canteen, lounge, board room
- Exception: Washrooms spread out longer pipes!

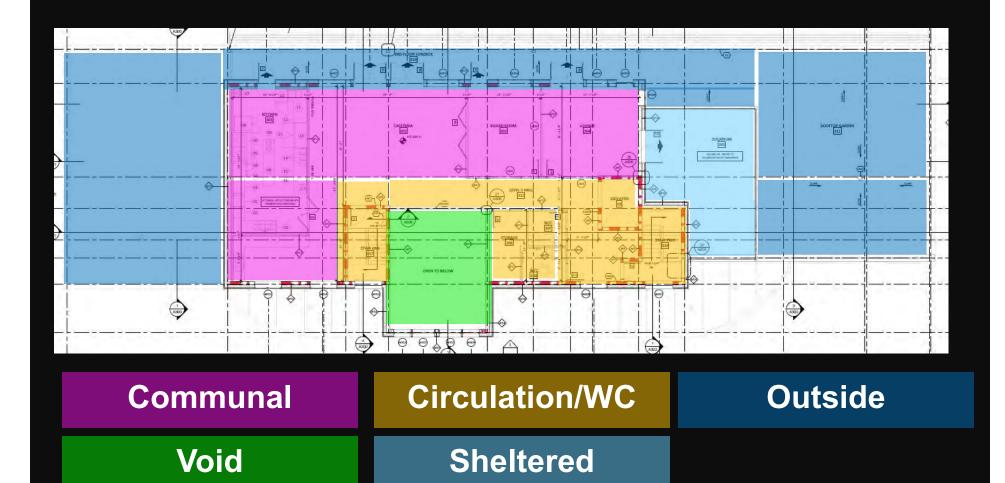
# **Ground Floor**



#### Second Floor



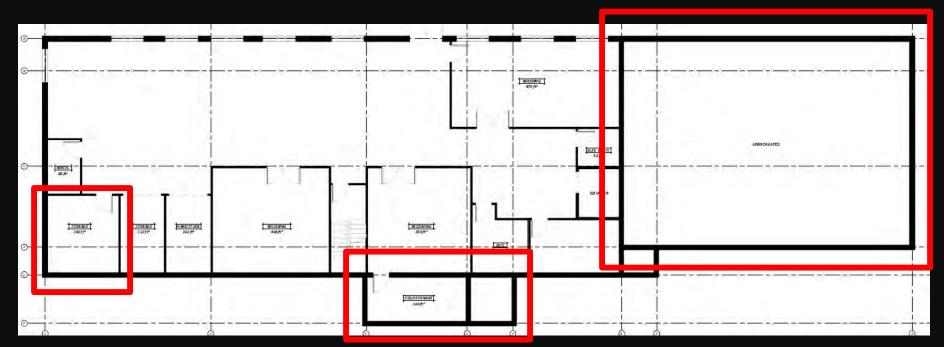
#### **Third Floor**



# **Original Layout**

- Basement
  - Storage, M&E rooms

#### Unexcavated

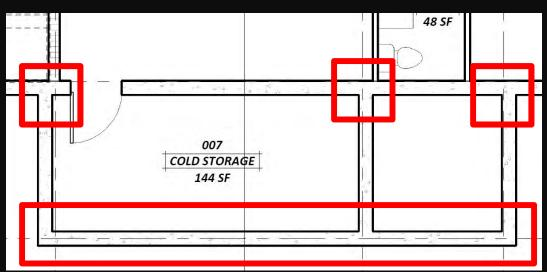


Storage with special extract

Cold Storage

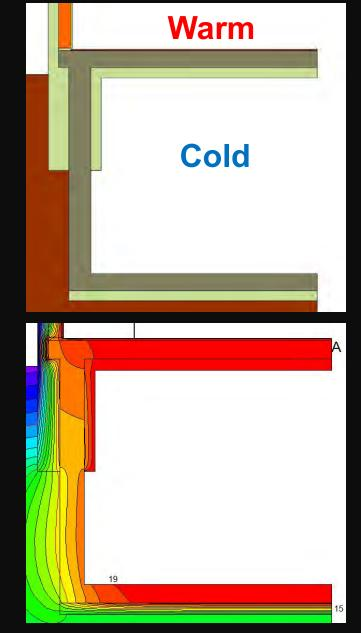
# Thinking through the details early

- Cold store outside thermal envelope
  - Created thermal bridges
  - Introduced awkward insulation detailing
- Additional insulation required just to deal with thermal bridging
- Early TB model revealed substantial bridging at floor
  - Psi-install = 0.107 W/mK (0.062 BTU)



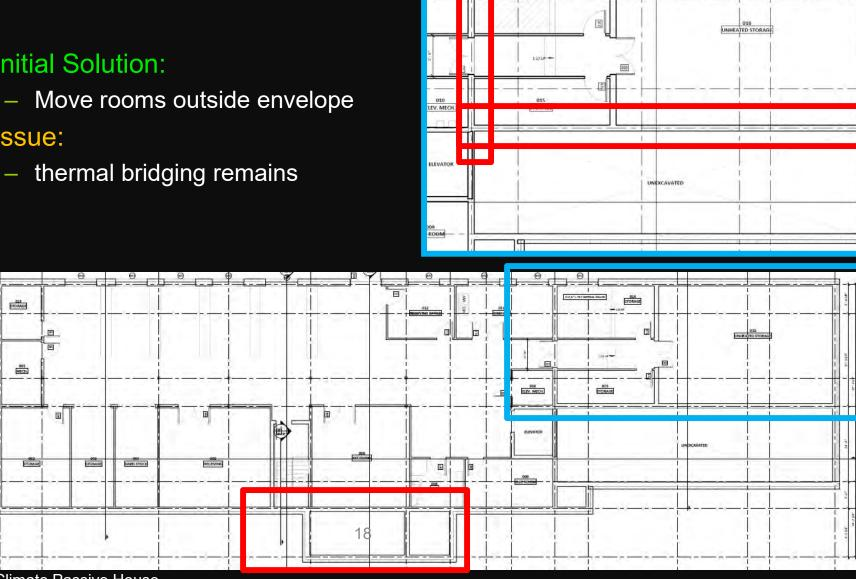
17

Cold Climate Passive House Production Facility



#### **Basement Layout**

- **Initial Solution:**
- ssue:

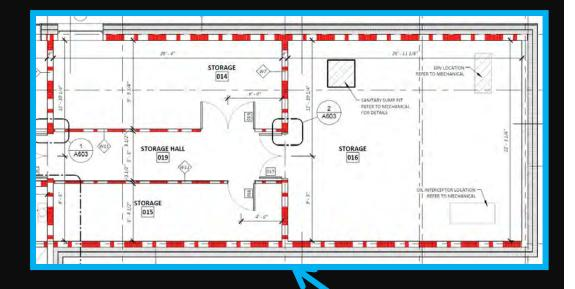


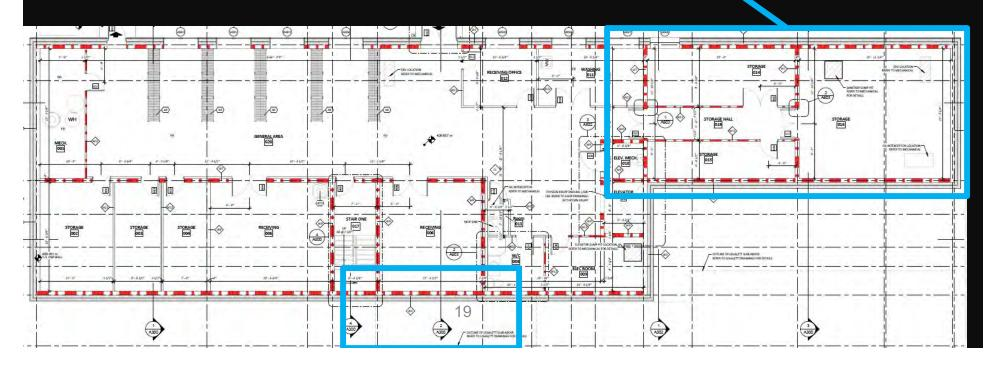
014 STORAGE

**Cold Climate Passive House Production Facility** 

#### **Basement Layout**

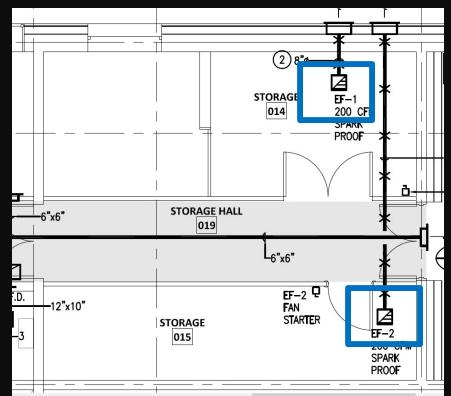
- Alternative Solution:
  - Bring everything within envelope
  - Use raft slab
  - TB-free!
- Issue: extract losses





#### **Special Extract Requirements**

- Liquid storage required spark-proof motors
  - Cost prohibitive to specify in ERV
  - Required separate extract
- Solution: Reduce:
  - Ventilation Timer controlled only ventilates when person enters room
  - Penetrations Combine ducts into single vent
  - Convection Airtight damper



# **Thermal Envelope**

Cold Climate Passive House Production Facility