



Ala Provider: Northeast Sustainable Energy Association

Provider Number: G338

Beyond Utility Bills: Energy Data Collection Course Number

Toby Ast, Preservation of Affordable Housing Julie Klump, Preservation of Affordable Housing John Snell, Peregrine Energy Group

Wednesday March 4, 2015

PRESERVATION OF AFFORDABLE HOUSING

RVATION ORDABLE JSING

Credit(s) earned on completion of this course will be reported to AIA CES for AIA members. Certificates of Completion for both AIA members and non-AIA members are available upon request.

This course is registered with AIA CES for continuing professional education. As such, it does not include content that may be deemed or construed to be an approval or endorsement by the AIA of any material of construction or any method or manner of handling, using, distributing, or dealing in any material or product.

Questions related to specific materials, methods, and services will be addressed at the conclusion of this presentation.

Course Description



The use of utility bills to benchmark building performance is a critical first step in any approach to energy conservation. However, utility bills can only tell you so much about how to improve building performance. Five multifamily buildings received circuit level electricity, temperature, and CO2 monitoring equipment. The data identified inefficient mechanical designs, incorrect installations, poor maintenance and individual apartments with high energy use. We will review what we measured and what we learned, including energy savings as a result of this monitoring strategy.

Learning Objectives



At the end of the this course, participants will be able to:

- Be able to evaluate if a building warrants an investment in equipment that provides data beyond that which is available via utility bills.
- Be able to formulate a scope of work for energy monitoring and determine what information will be most valuable in their conservation efforts.
- 3. Know some standard approaches to evaluating the data available through energy monitoring systems.
- Understand some of the obstacles to installing and maintaining energy monitoring equipment in the multifamily setting.


Agenda



- POAH Utility Data Collection
- Individual Unit Monitoring
- Expanding Energy Metering
 - Technology
 - Lessons Learned
 - Case Studies

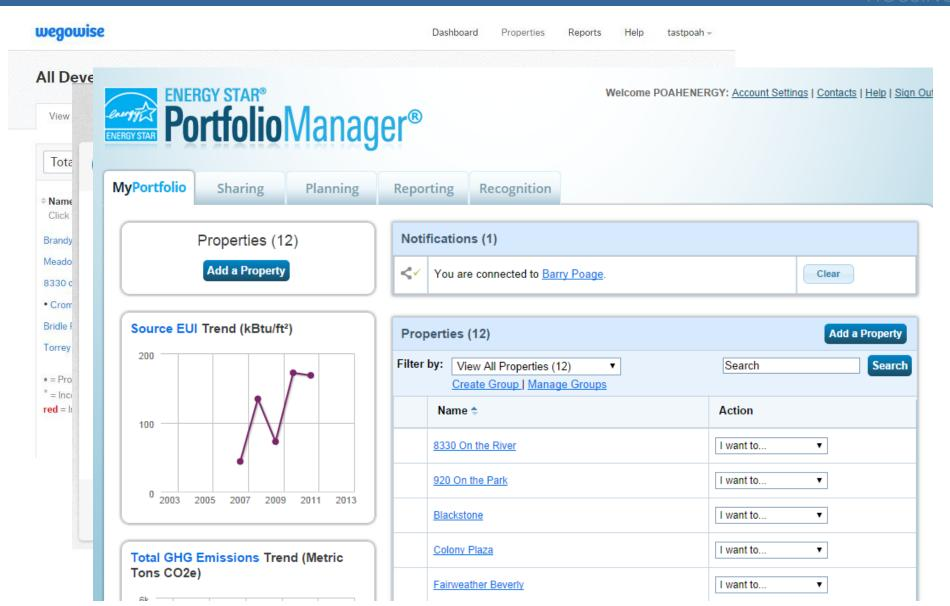
Non-Profit Developer and Owner





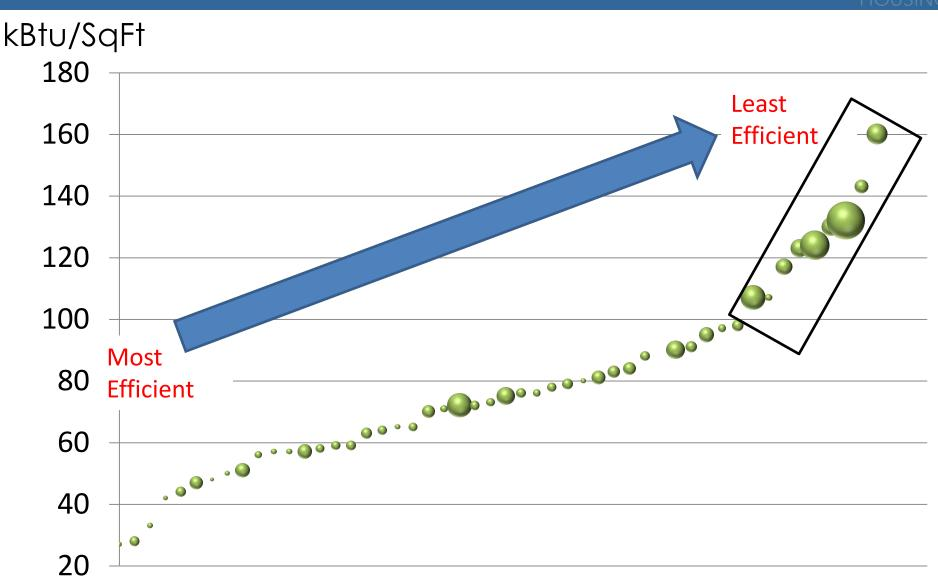
PRESERVATION OF AFFORDABLE HOUSING

Utility Bill Data





Prioritization is Key



Barr Foundation Grant





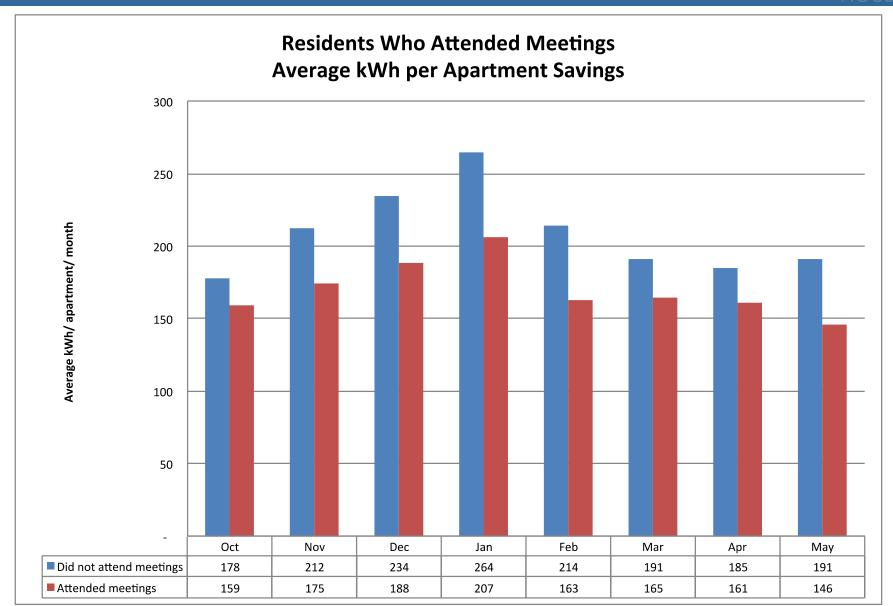
Fairweather Peabody Peabody, MA

Grant Objectives

- submeter residential unit electric and gas use
- share data with residents to encourage reduction
- Analyze data to inform building performance upgrades


PRESERVATION OF AFFORDABLE HOUSING

Preaching to the Choir?



Search for the Outliers

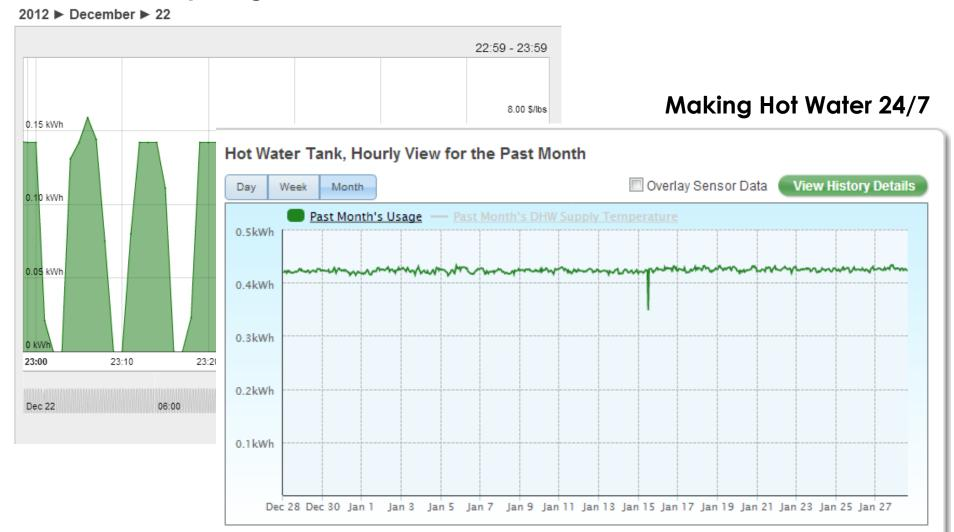








Boiler Short Cycling



Individual Metering Costs



Property	Units	Types of Submeters	Installed Cost	Cost/Unit	Cost/Unit/Month
Fairweather Peabody	88	Electric, Heat	\$57,963	\$659	\$1.50
The Grant	33	Electric, Gas, Water	\$22,176	\$672	\$4.00
The Jackson	67	Gas	\$30,150	\$450	\$3.00

Submetering for Unit Data










Expanding to other POAH Developments





Blackstone (145 apts)

Kenmore Abbey (199 apts)

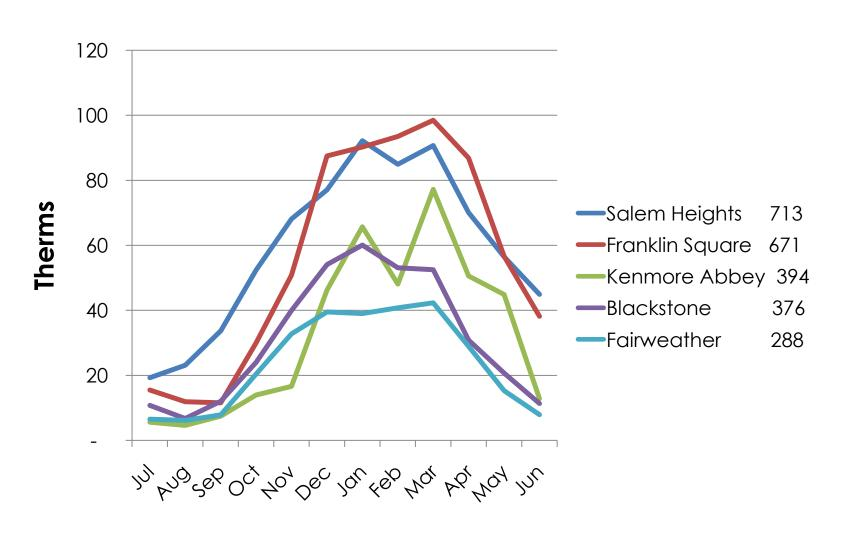


Franklin Square (193 apts)



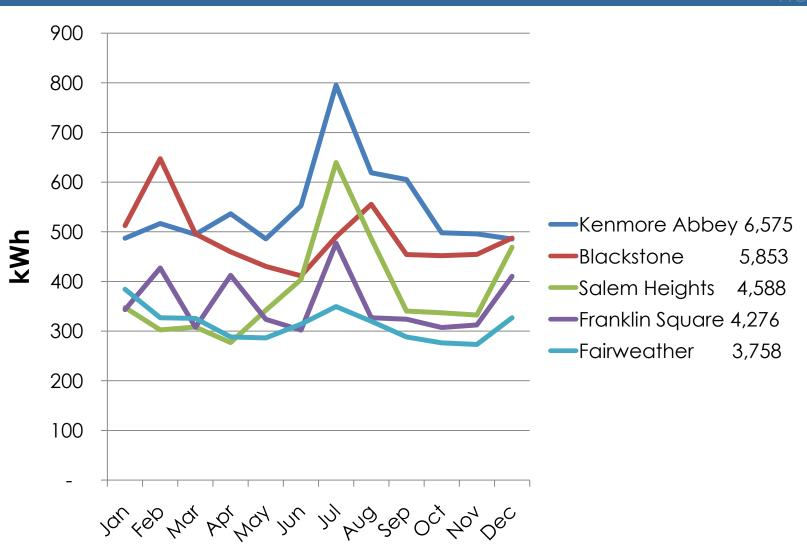
PRESERVATION OF AFFORDABLE HOUSING

Gas Use per Apartment




PRESERVATION OF AFFORDABL HOUSING

Electricity Use per Apartment



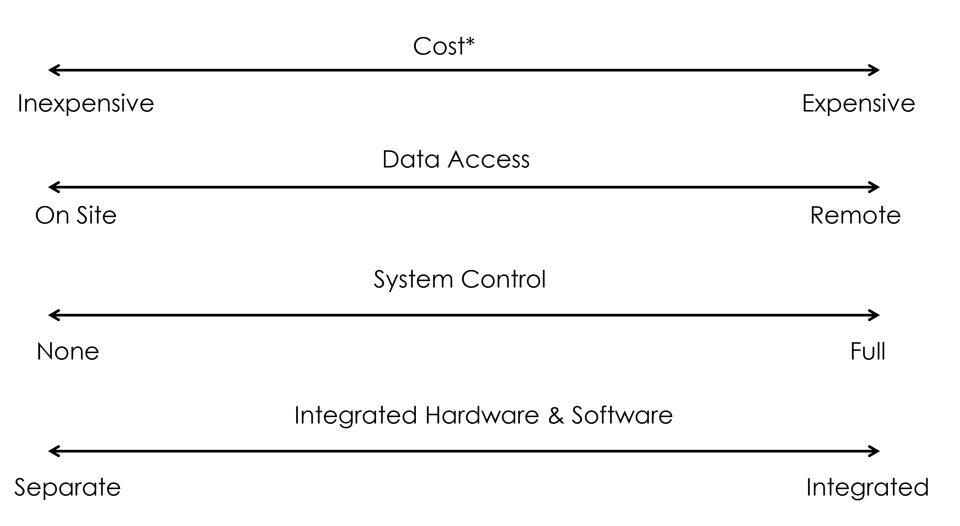
PRESERVATION OF AFFORDABLE

Increasing Array of Options



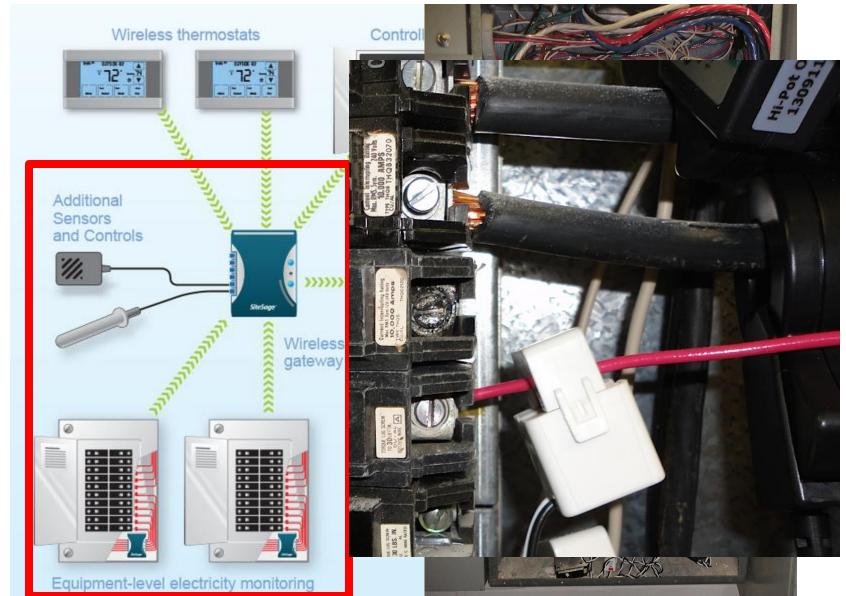
PRESERVATION OF AFFORDABLE HOUSING

How do we get more data?



Building Monitoring: Site Sage





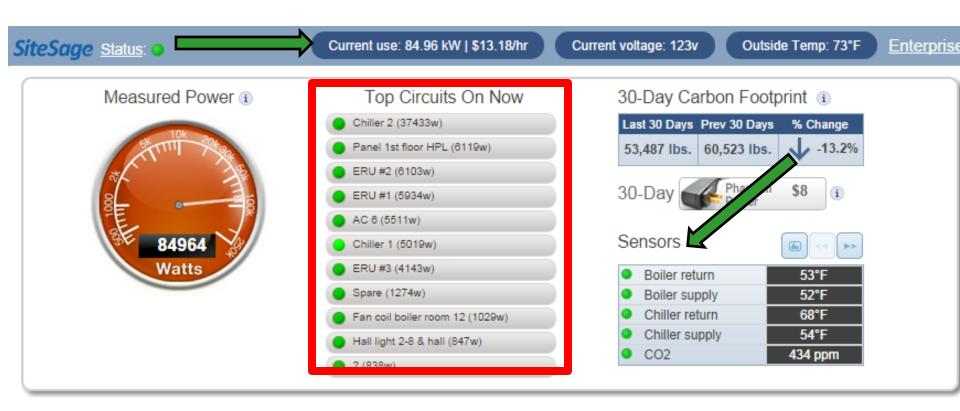


Site Sage: Targeted Buildings

Property	Units	2014 Utility Spend
Blackstone Apartments	145	\$197,499
		.
Fairweather Peabody	88	\$94,395
Franklin Apartments	193	\$348,775
Kenmore Abbey	199	\$346,439
Salem Heights	283	\$611,482

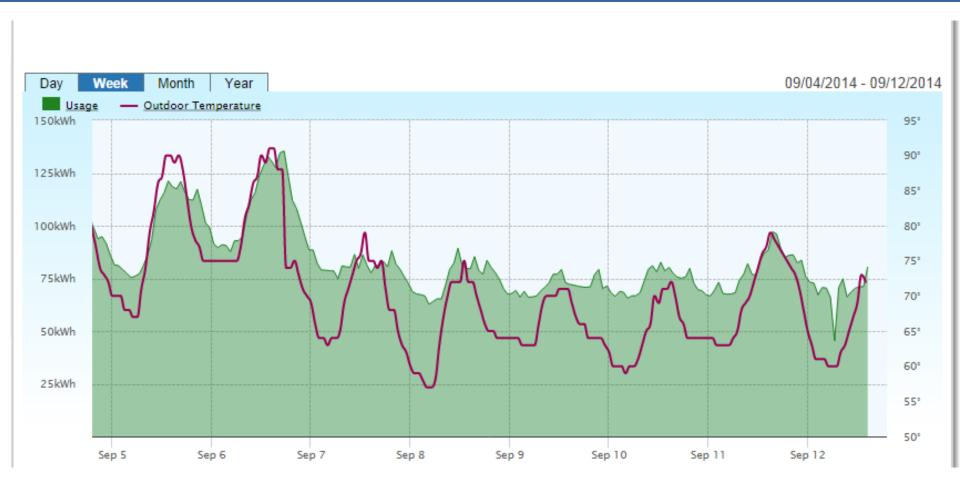
PRESERVATION OF AFFORDABLE

Real Time: Building Level Data



PRESERVATION OF AFFORDABLE HOUSING

Building Level History



Circuit Level Data





PRESERVATION OF AFFORDABLE HOUSING

Sensors Available







Select Circuits On To Long				
Select the time of day when the alert is active, or leave From and To blank for all day				
Circuit	Threshold (in Minutes)	From:	To:	
☐ Fan #8				
☐ Fan #9				
Lighting				
Basement Lights	30			
 Class Rm and Art Room Lights 				
Hall & Library Lights				
Laundry and Game Room Lights				
 Lobby and Outside Lights 				
Multipurpose Room Lights				
☐ Multipurpose Room Lights				
Multipurpose Room Lights				
☐ Multipurpose Room Lights				
Mutlipurpose Room & Office				



Lessons Learned from the Process

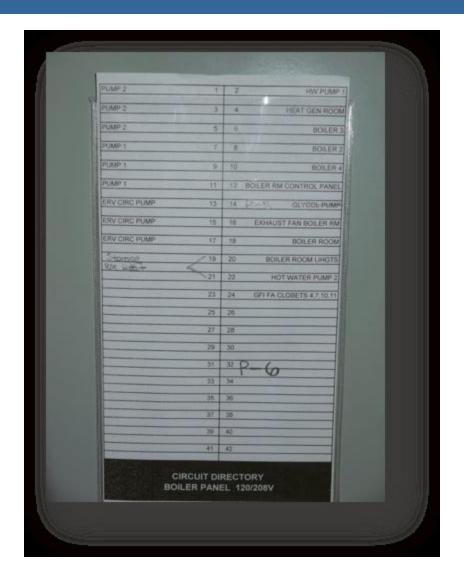
Lesson Learned: How will you get data?





Lesson Learned: Electrical Panel Labels







Lesson Learned: Who will look at data?



Blackstone Data:

- 107 Circuits
- X 60 Readings an hour per circuit
- X 24 hours a day
- = 154,080 data points per day
- X 365 days
- = shitload of data points per year



What is the data telling us?

PRESERVATION OF AFFORDABLE

Monitoring entire buildings is expensive. So...

- Based on monitoring an entire building at Fairweather, we identified the four monitoring priorities:
- 1. Troubleshooting
- 2. Air conditioning
- 3. Heating
- 4. Ventilation

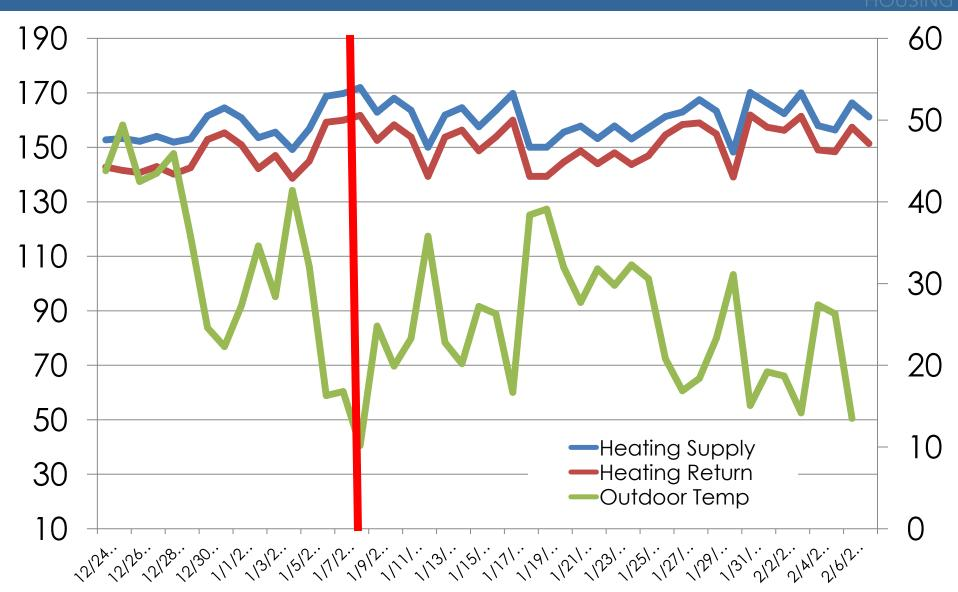
Salem Heights Pumping





PRESERVATION OF AFFORDABLE

Salem Heights Pumping





Pumping Savings

Pumps	kWh Saved	Rate	Savings
Heating Loop	2400	\$0.20	\$480
Primary Boiler Loop	3000	\$0.20	\$600
DHW Indirect Loop	800	\$0.20	\$160
Total:	6200		\$1240

DHW Issue





Air Conditioning





Kenmore Abbey (Direct Expansion)



Fairweather (Through-the-wall)





Blackstone (Through-the-wall)



Salem Heights (Through-the-wall)



Measurement Approach



location_name	timestamp	kwh	
Blackstone	Jan-13	46815	
Blackstone	Feb-13	65392	
Blackstone	Mar-13	43009	
Blackstone	Apr-13	38321	
Blackstone	May-13	36252	
Blackstone	Jun-13	33321	
Blackstone	Jul-13	36105	
Blackstone	Aug-13	35039	
Blackstone	Sep-13	34509	
Blackstone	Oct-13	37722	
Blackstone	Nov-13	37755	
Blackstone	Dec-13	40572	

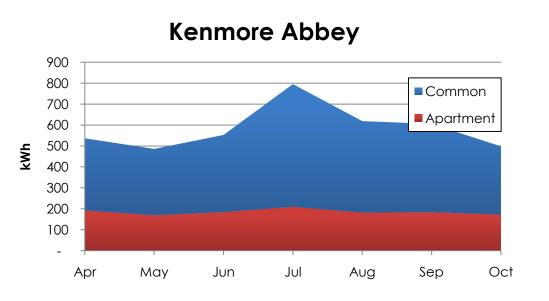
- Calculate total apartment use per month
- 2. Add common area electricity use per month

Equipment cost:

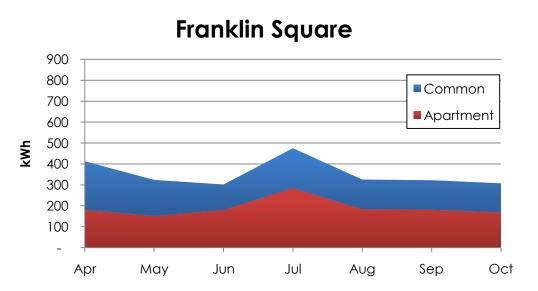
- \$0



Air Conditioner Use (kWh/ Apt)









Heating -Boilers





Kenmore Abbey (2-Stage 85% efficient)

Blackstone (Modulating 93% efficient)







Heating - Apartments



Whalen fan-coils



Blackstone Franklin Square Kenmore Abbey

Fin-tube radiators



Fairweather Salem Heights

Measurement Approach





Install sensors:

Supply and return water temperature

Install circuit transformers:

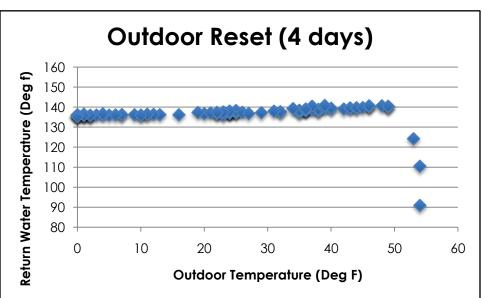
Boilers and pumps

Equipment cost:

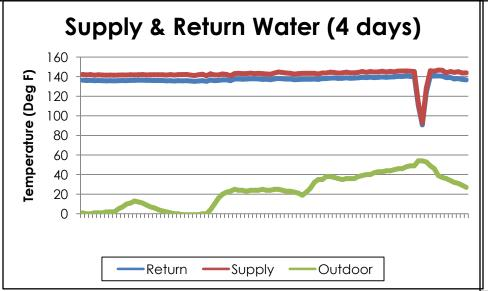
- Monitor \$439
- Gateway \$140
- Sensors \$39 each
- 2 yr. license \$576

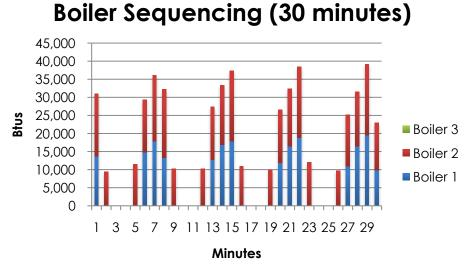
Fairweather Peabody





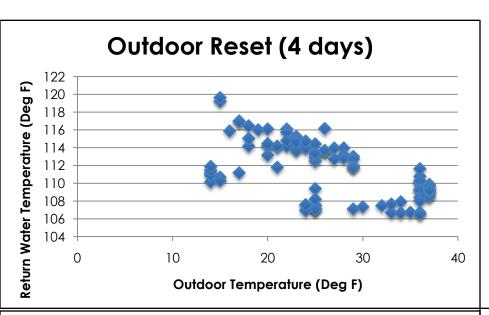




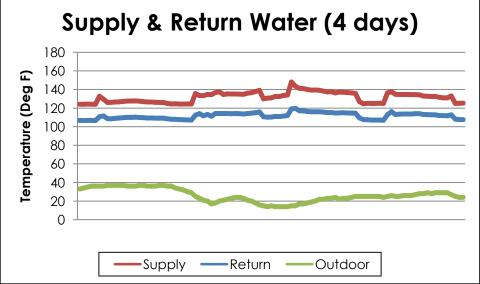


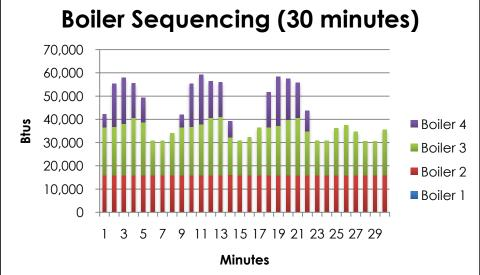
Franklin Square





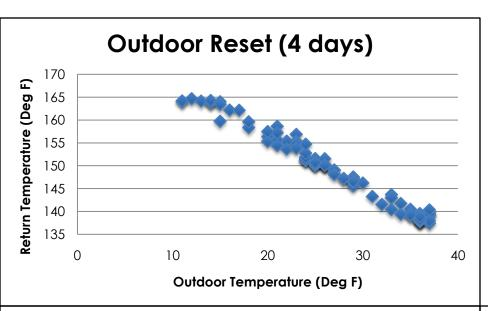




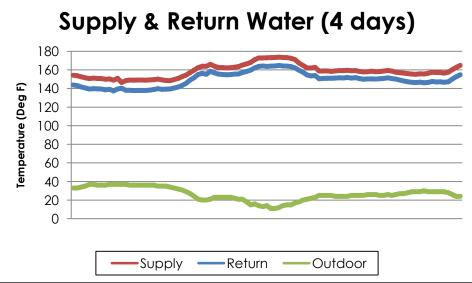


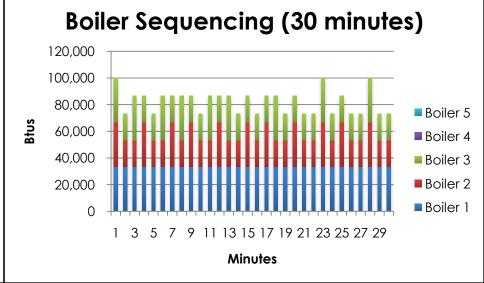
Salem Heights





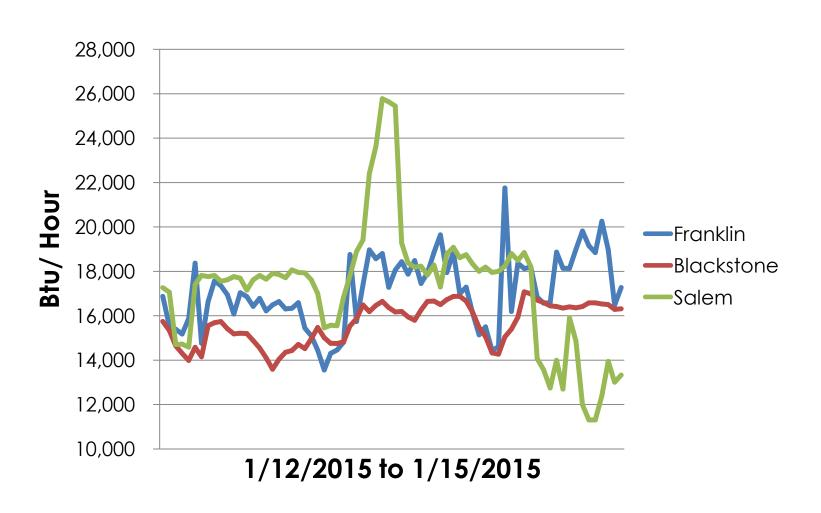






PRESERVATION OF AFFORDABLE HOUSING

Btu per Hour per Apartment



Ventilation





Kenmore Abbey (6,200 watts)



Franklin Square (2,200 watts)





Fairweather (25-150 watts)



Blackstone (9,000 watts)



Salem Heights (2,200 watts +)

Measurement Approach





Add CTs for Fans:

- \$13 per CT

Add CO2 sensor:

- CO2
- Temperature
- Relative Humidity

Equipment cost:

- \$630

Mechanical Ventilation Rated CFM & Cost



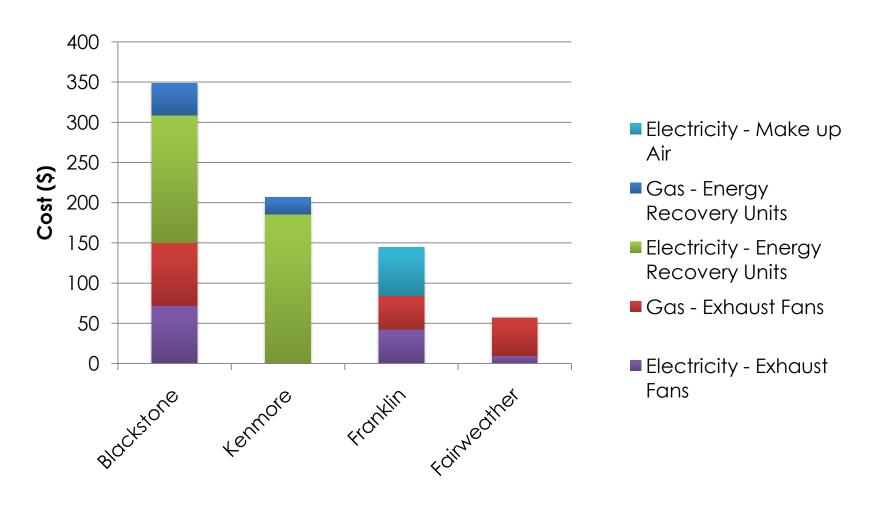
	Blackstone	Kenmore	Franklin	Fairweather
Ventilation Type	CFM/ Apt	CFM/ Apt	CFM/ Apt	CFM/ Apt
Energy Recovery Unit CFM per apartment	69	73		
Exhaust fan CFM per apartment	135		72	40
Make up air fan CFM per apartment			71	

Notes:

- Peabody ERU and exhaust fans run 24/7 at 100%
- Kenmore ERU fan runs 24/7 at 100%
- Fairweather exhaust fans run 12/7 at 100% and make up air is off
- Franklin exhaust and make up air fans run 24/7 at 100%
- Blackstone, Franklin, and Fairweather fan kWh is measured
- Kenmore exhaust fan ventilation kWh is estimated
- Actual CFM and associated gas cost is estimated
- Electricity cost @ \$.20/kWh
- Gas cost @ \$1.00/therm

Estimated Ventilation Electricity and Gas Cost per Apartment





Note: Gas cost assumes exhaust fans deliver 50% of rated CFM output

PRESERVATION OF AFFORDABLE HOUSING

Corridor CO2, Temperature, & RH



Kenmore Abbey

100% Ventilation from 3 Energy Recovery Units 73 CFM/ Apt

Franklin Square

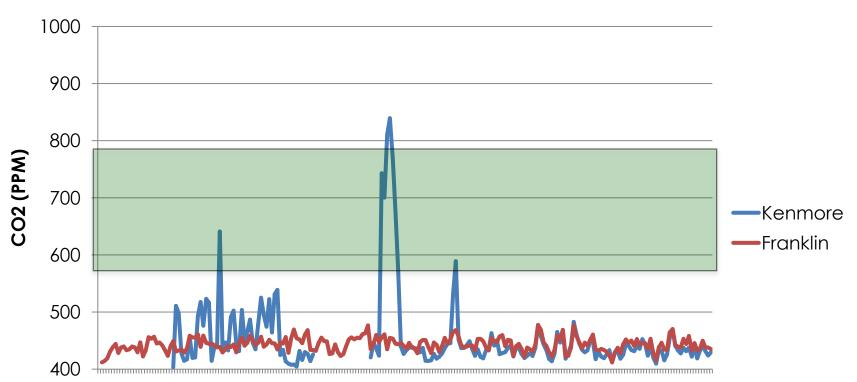
100% ventilation from 3 Make up air units & 8 Exhaust Fans 72 CFM/ Apt





Ventilation Impact – CO2

Corridor CO2 Levels Kenmore and Franklin

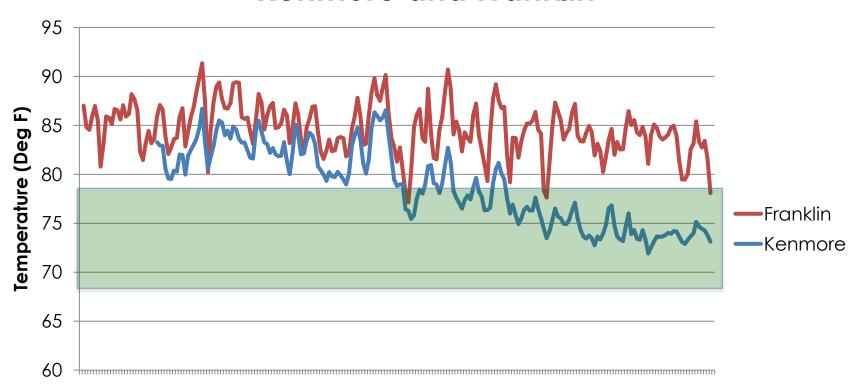


May 2014 to December 2014





Corridor Temperature Kenmore and Franklin

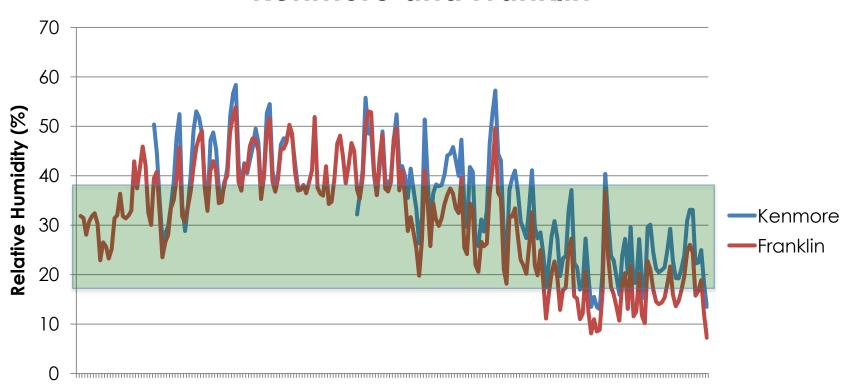


May 2014 to December 2014



Ventilation Impact – Relative Humidity

Corridor Relative Humidity Kenmore and Franklin



May 2014 to December 2014

Proposed Actions



Troubleshooting

 Continue to investigate and monitor odd readings and resident complaints

Air Conditioning

- Monitor Kenmore chiller operation

Heating

- Continue to adjust controls

Ventilation

 Test apartment-level CO2 measurement and ventilation control

PRESERVATION OF AFFORDABLE HOLISING

Thank You

Toby Ast

tast@poah.org

617-449-0871

Julie Klump

jklump@poah.org

617-449-1017

John Snell

jsnell@peregrinegroup.com

617-409-5230



This concludes The American Institute of Architects Continuing Education Systems Course

