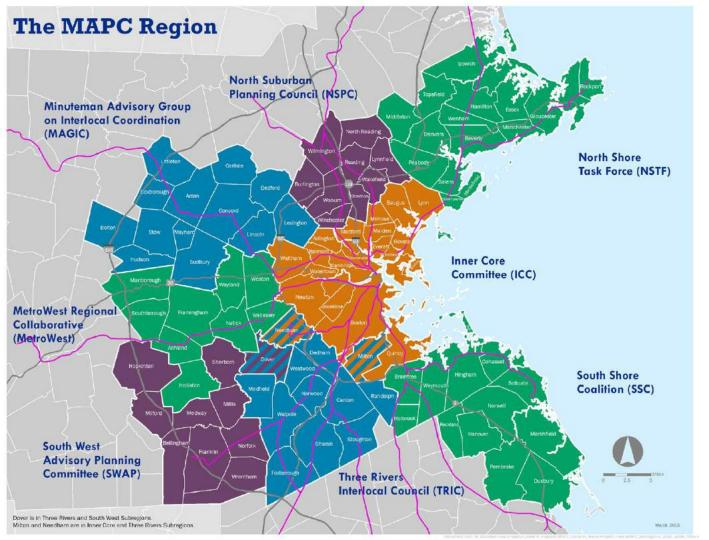


## Cities as Clean Energy Leaders, Innovators and Practitioners March 15, 2019

# **BUILDINGENERGY BOSTON**

#### MARCH 14–15, 2019 • WESTIN BOSTON WATERFRONT • NESEA.ORG/BE19

Conference + Trade Show of the Northeast Sustainable Energy Association (NESEA)





Cammy Peterson

Director of Clean Energy

Metropolitan Area Planning Council

# Urgency of Now

## 2018 was 4th hottest year on record for the globe

The U.S. experienced 14 billion-dollar weather and climate disasters

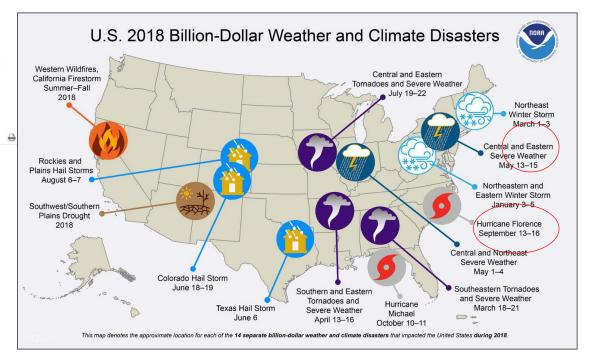
February 6, 2019 -

Climate Satellites climate analyses and statistics plobal average temperatures

TORR

#### National Oceanic and Atmospheric Administration U.S. Department of Commerce

M





#### 2018 IPCC Report

Greenhouse gas pollution must be reduced by **45 percent** from 2010 levels by 2030, and **100 percent** by 2050 to prevent 1.5°C of global warming.

Image Credit: Kevin Frayer/Getty Images

## Urgency of Now



Collins Cove, Salem during Winter Storm Grayson, January 2018 Photo by Matt Almeida. Source: <u>Patch</u>



Woodman's of Essex during Winter Storm Riley, March 2018. Source: <u>Woodman's of Essex</u>

## **Cities and Towns as Climate Leaders**

#### Cities adopt the Paris Climate Agreement goals

369 Climate Mayors, representing 67.5 million Americans, commit to uphold the Paris goals



Politics & Government

#### Somerville Pledges Support Of Paris Accord After Trump Withdrawal

Despite the president withdrawing from the international agreement, "Somerville is still in." By Alex Newman (Patch Staff) - Updated June 2, 2017 3:03 pm ET



# **Metro Mayors reaffirm commitment to Paris Climate Accord**



## **Cities and Towns as Clean Energy Leaders**

SANTA BARBARA BECOMES 30TH U.S. CITY TO COMMIT TO 100% RENEWABLE ENERGY

First City On California's Central Coast To Commit To 100% Clean Energy Abita Springs aims to run on 100% renewable energy by 2030

BY SARA PAGONES | SPAGONES@THEADVOCATE.COM MAY 6, 2017 - 4:00 PM 🔍 (1)



Tuesday, June 6, 2017

#### Orlando Becomes 40th City to Commit to 100% Renewable

Energy

By Sierra Club Aug. 09, 2017 08:39AM EST

## Getting to Net Zero: Cambridge, MA

Thursday Mar 26, 2015 - 4:20 PM EDT

Madison approves 100 percent clean energy goals, up to \$250,000 for consultant

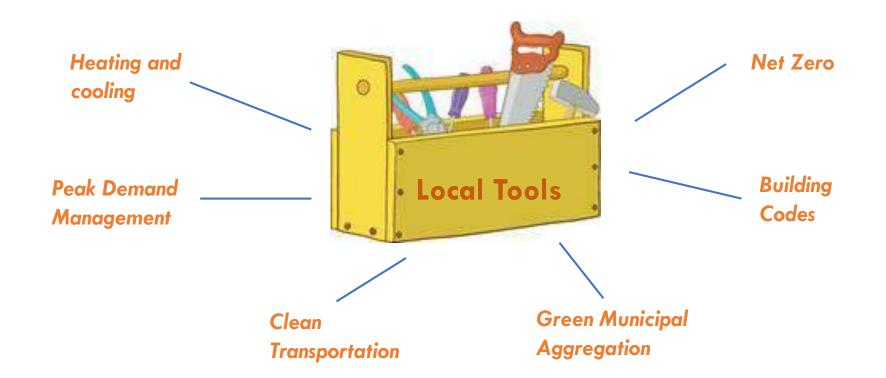
ABIGAIL BECKER | The Capital Times | abecker@madison.com | @abecker\_4 Mar 22, 2017

Lexington Town Meeting votes to adopt a net zero carbon emissions



NICKED LEXINGTON

DAILY KOS





## Smarter Cars: EVs & AVs



Source: Wikimedia Commons



Source: Wikimedia Commons

### Alternatives to Cars

A Complete Street is one that provides safe and accessible options for all travel modes – walking, biking, transit and vehicles - for people of all ages and abilities.

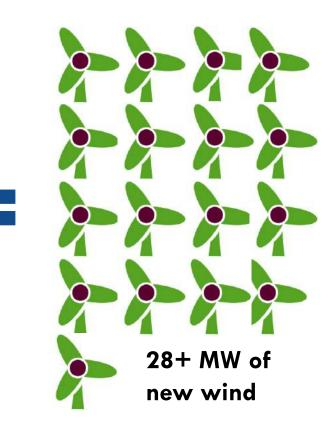


Source: Smart Growth America

## **Green Municipal Aggregation**

The MAPC strategy effectively increases the state's minimum requirement for new renewable energy, helping to build even more renewable generation in our region.

Arlington Bedford Brookline Dedham Gloucester Hamilton Medford Melrose Millis Rockland Scituate Somerville Stoneham Sudbury Waltham Winchester



# Low-Carbon Buildings



MARCH 26, 2018

MOVER: Ellen Tohn

MOTION - 2018 ATM

#### ARTICLE 22: RESOLUTION: ENERGY AND CARBON SAVINGS IN MUNICIPAL BUILDING CONSTRUCTION

I MOVE YOU SIR:

MOVED:

Whereas Wayland was recognized as a Massachusetts Green Community in 2011and has a commitment to reduce municipal carbon-based energy use and encourage reduction of residential and commercial carbon-based fuel use.

Whereas, Wayland recognizes that global warming is a threat to our world, impacting the ability of current and future generations to lead healthy, productive and enriching lives.

Whereas, buildings can be designed to reduce their energy and carbon use, lower their lifetime energy operating costs, and improve their energy resiliency by incorporating cost effective energy efficient design, building system controls, and on-site renewable energy generation and energy storage.

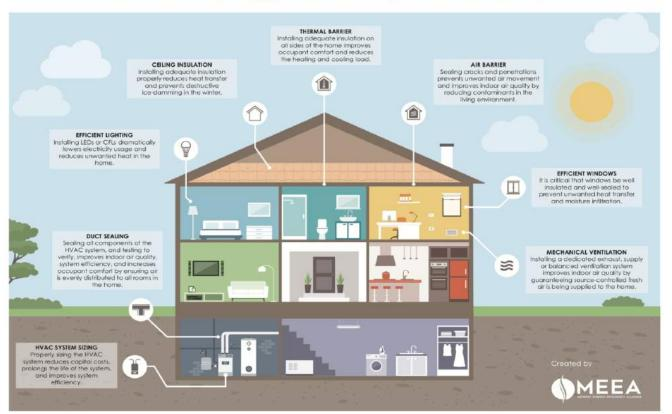
Whereas, our municipal buildings are a significant contributor to municipal carbon-based energy costs. New construction and substantial renovation of municipal buildings are significant expenditures and create structures that will endure for decades.

Therefore, be it resolved that Wayland shall seek cost-effective design and construction of all new municipal building construction and substantial renovation projects to minimize carbon-based energy use through cost-effective energy efficient design, building system controls, and on-site renewable energy generation and energy storage.

#### www.wayland.ma.us/sites/waylandma/files/uploads/2018\_atm\_warrant\_to\_post.pdf

## **Clean Energy Codes for Climate**

#### How the Energy Code Improves a Home





#### Seattle Climate Action

April 2018





#### CARBON-FREE BY 2050

In 2016, Mayor Walsh recommitted Boston to reducing the pollution that causes climate change, and announced a new goal for climate action: Boston will become carbon-free by the year 2050.

#SOTCD







Green Buildings

Green Transportation





Access to Nature

Clean Water



Zero Waste





Green Economy

CITY OF SOMERVILLE DEFICE OF SUSTAINBULT A ENVELOPMENT

TIT

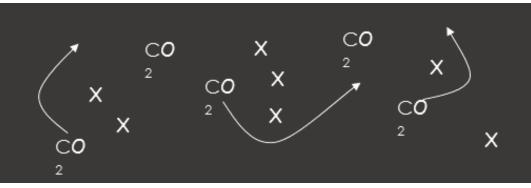
SOMERVILLE CLIMATE FORWARD Somerville's Community Climate Change Plan

) wake output a custance

# Net Zero Framework: Holistic Climate Planning

#### **Multi-Benefit Strategies**

- Energy
- Economic
- Environmental
- Public Health
- Equity
- Quality of Life



# Municipal Playbook



#### **Meet Our Panel**

#### Oliver Sellers-Garcia



Director of Sustainability City of Somerville

### **Marie-Claude Francoeur**



Quebec Delegate to New England Gouvernement du Quebec

#### **Patrick Roche**



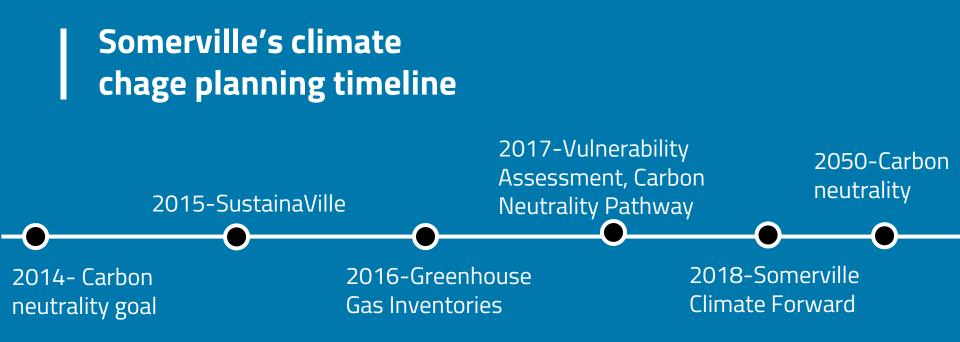
Assistant Director of Clean Energy Metropolitan Area Planning Council

# Cities as Clean Energy Leaders, Innovators and Practitioners

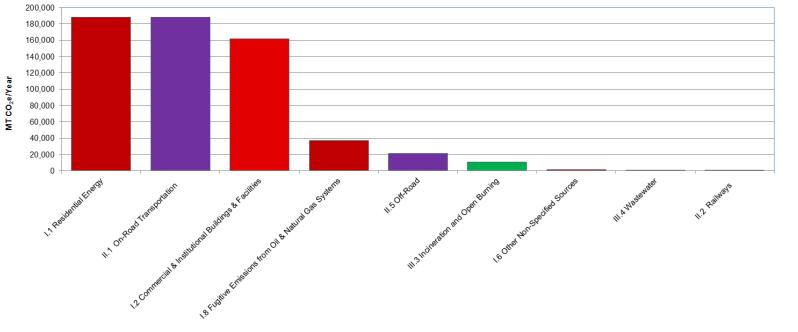
Oliver Sellers-Garcia Director, Office of Sustainability & Environment, City of Somerville NESEA BuildingEnergy, March 15 2019 How is Somerville reducing building sector GHG emissions?

- Planning
- Programs
- Service delivery
- Regulation?

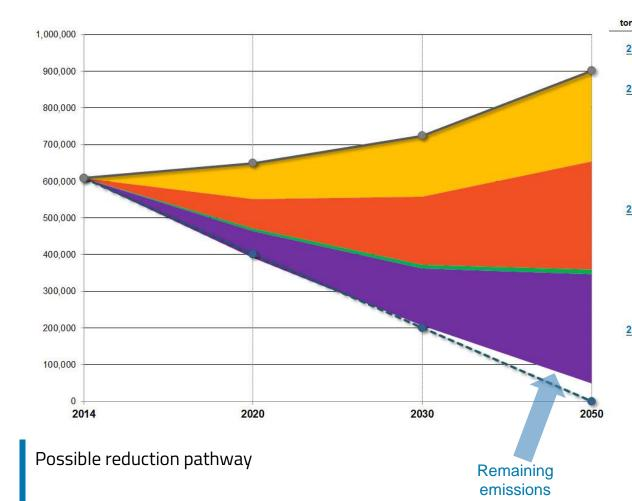




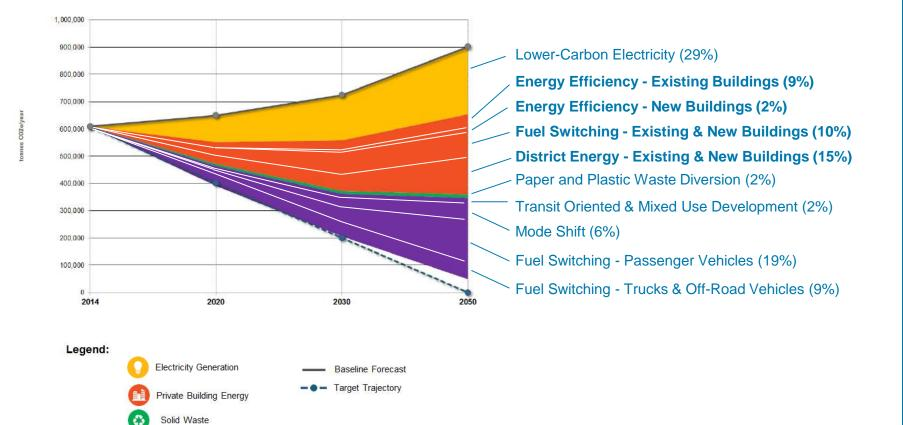
# Emissions by subsector







ions Level
e Year
eline Forecast
et (% below 2014 base year level)
vable Emissions
eved w/ Actions
evement Gap
eline Forecast
et (% below 2014 base year level)
vable Emissions
eved w/ Actions
evement Gap
eline Forecast
et (% below 2014 base year level)
vable Emissions
eved w/ Actions
evement Gap



Carbon neutrality pathway core strategies

Transportation



# Carbon reduction core strategies

Strategy	Emissions Re	% of 2050		
Strategy	2020	2030	2050	reductions
Lower-Carbon Electricity (CCA & RPS)	98,000	167,000	248,000	29%
Building Energy Efficiency	23,000	49,000	77,000	9%
Building Energy Fuel Switching	31,000	81,000	88,400	10%
District Energy	26,000	55,000	131,000	15%
Paper and Plastic Waste Diversion	7,000	10,000	13,000	2%
Transit Oriented/Mixed Use Development	3,000	8,000	20,000	2%
Passenger Mode Shift (from SOV to transit and walk/bike)	8,000	42,000	54,000	6%
Vehicle Fuel Switching (passenger - fossil fuels to electric)	16,000	56,000	161,000	19%
Vehicle Fuel Switching (trucks - diesel to biodiesel)	30,000	34,000	42,000	5%
Vehicle Fuel Switching (off-road - diesel to biodiesel)	3,000	8,000	20,000	2%



#### Somerville Climate Forward



- Somerville's first Climate
   Action Plan
- Released November2018
- 13-top priority actions

 www.somervillema.gov/ climateforward



#### We need net-zero, resilient buildings

S

BUILDING

Net-zero and resilient new buildings standards

Explore the feasibility of a local netzero energy based or net-zero emissions based performance standard.

Adopt flood and extreme heat resilience standards for new construction.

Improved energy performance in existing buildings

Enable a rental energy disclosure requirement through the creation of a rental licensing program.

Continue and expand thermal electrification programs (HeatSmart/ CoolSmart).



## Programs

A MORE EFFICIENT WAY TO COOL AND HEAT WITH NO DESCHOOR

### Programs: Electrifying heating in existing buildings



Educate and jump start adoption (like Solarize)
July-December 2017
2 City-approved installers
15% discount + state
incentives
246 site visits completed
61 contracts signed

 Residents value City's endorsement Cooling was main driver for early adopters Pricing is more confusing than other EE products Installers see value in participation Opportunity to combine with HUD-funded, low-income housing rehab program



## Service Delivery



#### **Somerville Community Choice Electricity**

Municipal electricity aggregation
\$0.10538/kWh
Includes 5% additional MA Class I RECs
July 2017-January 2020

- 94% participation
- •\$4.9 million saved through June 2019
- •\$145 average savings per residential account
- REC purchases through Nov.2018 equal to 11 MW solar



# **Regulation?**

HH

#### Can we require netzero carbon?

#### Zoning

LEED requirements
EV charging minimums
Net-zero density bonus
Point-based vegetation standards High performing new buildings
How munch can you do with incentives?
Lots of great regulation

examples from other states, but...

- State building code preemption
- Home rule petition?
- Accelerating inequality?



# Thank you





# Any questions?

Oliver Sellers-Garcia Director, Office of Sustainability & Environment ogarcia@somervillema.gov (617) 625-6600 x2016

www.somervillema.gov/sustainaville

#### SustainaVille

www.somervillema.gov/sustainaville

- Online portal for
- Taking action
- Learning about City activities
- Getting involved
- Downloading reports and resources

City of <b>Some</b>	of Somerville change in our region and the world"- Mayor Curtatone				=	
*m interested In	What You Can Do	(i) About SustainuVille	Resources and Reports	Hows and Updates	Get In Touch	
	ON NEUTRAL GOAL >		CLIMATE CHANGE I			
	NG, & WASTE REDUCTION > CLEAN ENERGY & ENERGY FE					
SUSTAINABLE TRANS	URAL ENVIRONMENT 3		SUSTAINABILITY G			



creating a resilient & carbon neutral somerville

#### Credits

Presentation template by <u>SlidesCarnival</u>



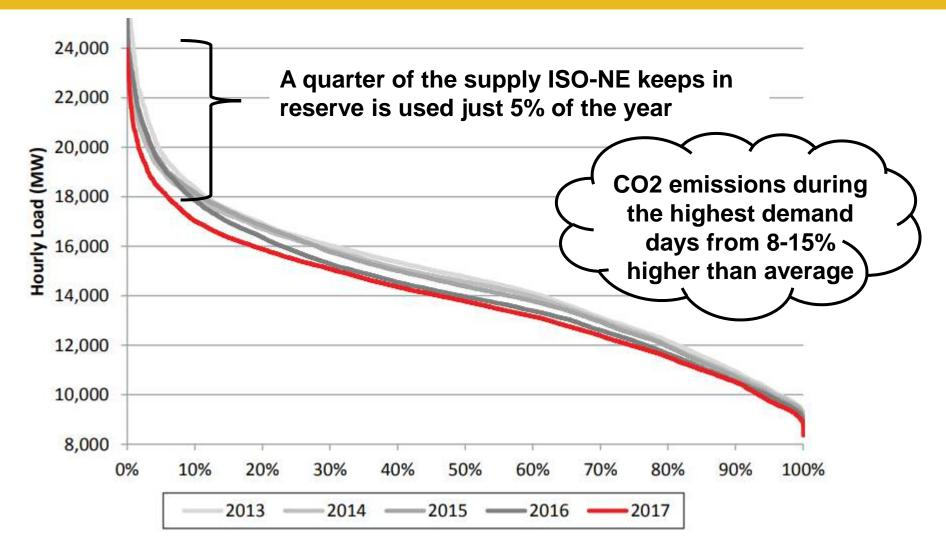
# Managing Peak Demand & Capacity Costs

March 15, 2018





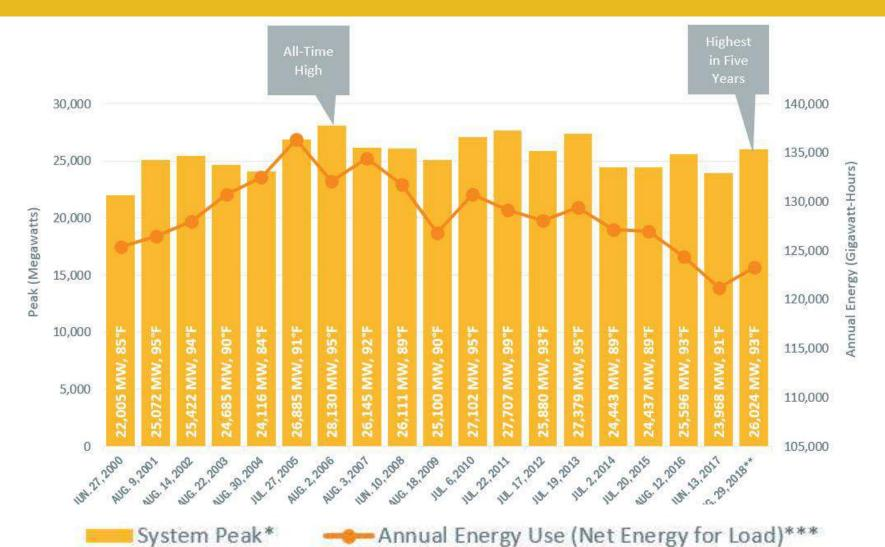




Source: ISO-NE 2017 Annual Market Report & 2016 Annual Emissions Report

### Peak Demand vs. Net Energy Use





Source: ISO-NE Electricity Use Stats

### MAPC's Peak Demand Management Program

- Initiated in 2015
- Grew out of municipal concerns about escalating capacity costs
- MAPC identifies likely thresholds for annual peak
- MAPC sends daily notifications to alert municipalities of potential peak
- Municipalities implement DR measures





### **Utility Program Pilots**



## nationalgrid

### **EVERSURCE**

- National Grid piloted a demand response notification program in 2017 and 2018
- Eversource piloted demand response notification program, along with thermal storage, battery storage and smart thermostat

### New Utility Program & Clean Peak Standard



Utilities now rolling out common DR notification-based program as part of the new 3-Year EE plan



# CLEAN PEAK Standard

- Passed into law August 2018
- DOER currently determining minimum percentages
- Will increase 0.25% per year

### **Stacking the Benefits**





Avoided Capacity Costs

**Payments** from Utility Programs

**Payments** from ISO-NE -Forward Capacity Market

Potential Revenue through Clean Peak Standard

### Municipal Case Studies

### **Program Participation**



- 58 municipalities receiving daily alerts
- At least 18 actively implementing demand response measures
- Typically 5-7 events per summer

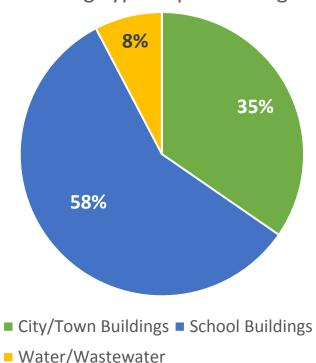


Many have opted into utility and/or ISO-NE programs

### **Program Impact**



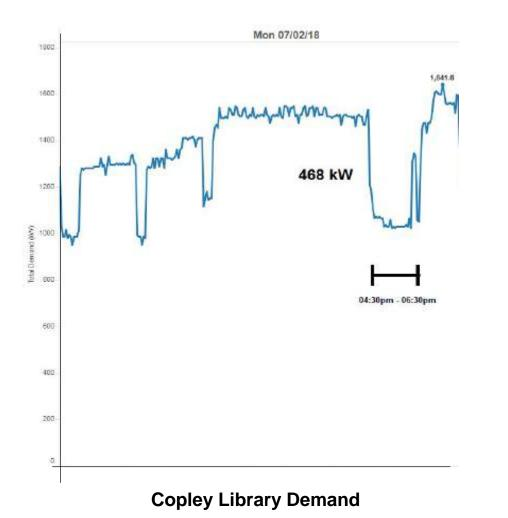
- Multiple building types participate
- Average 300 kW of demand reduced per event
- Estimate 6.7 MW of demand reduced per event from program participants



#### Building Type Implementing DR

### **City of Boston**



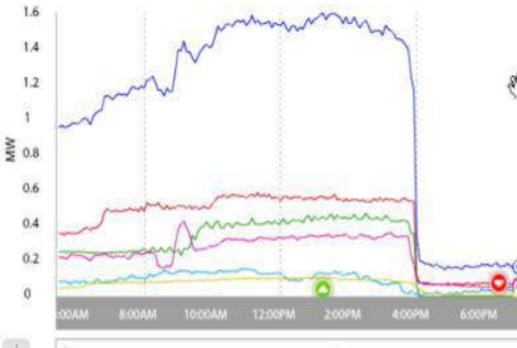


- Implementing DR at Copley Library and multiple schools
- Reductions are achieved through even split of BMS system and manual adjustments
- Reducing demand ~25% at Copley Library
- Expecting \$112k capacity charge savings in 2019

### **Acton-Boxborough School**



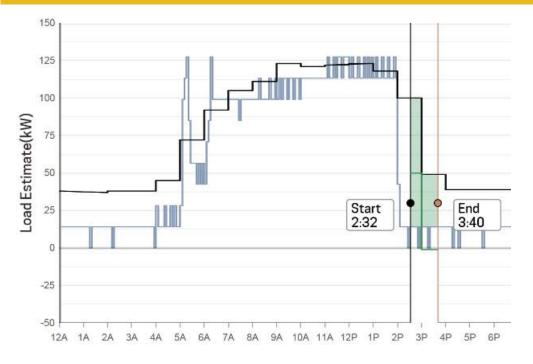
- Typically reduce A/C and ventilation loads during peak
- Using both BMS and manual reductions
- Achieving >75% demand reductions at multi-school complex
- Enrolled in Eversource's DR program with EnerNOC and ISO-NE's program



#### Acton-Boxborough Schools Complex

### **City of Melrose**





 Used 2017 DR funds to purchase solar charging bench for High School

- Implementing at High School & Middle School
- Expecting ~\$40k capacity charge savings in 2019
- Enrolled in both National Grid's DR program with C-Power and ISO-NE's program





### Cambridge & Newburyport

## **City of Lynn**

- Include water treatment plant in DR efforts
- Temporarily turn plant off, starting ~1-hour before peak hour
- Implementing at High School & Middle School
- Enrolled in both National Grid's DR program with C-Power and ISO-NE's program

### Thanks

Patrick Roche Assistant Director of Clean Energy proche@mapc.org | 617-933-0790

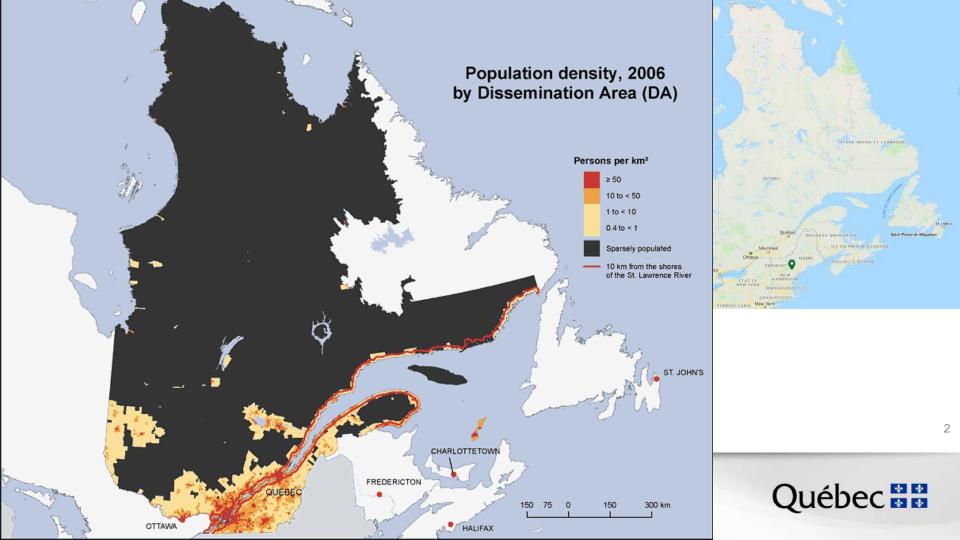




### Cities as Clean Energy Leaders, Innovators and Practitioners

Marie-Claude Francoeur Québec Delegate to New England Friday, March 15, 2019





### **Québec's Municipalities**

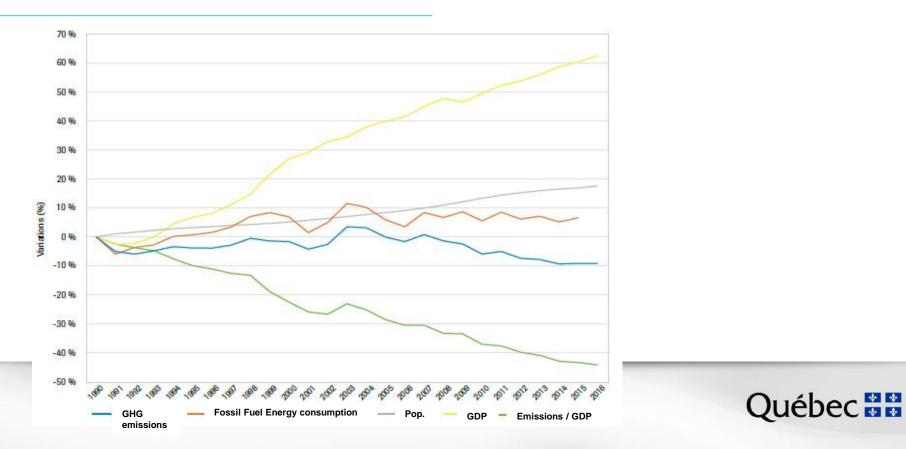
Population Range	Number of Municipalities	Total Population	% of Québec population
Less than 2,000 pop	716	602,494	7.18%
2,000 – 9,999 pop	289	1,191,161	14.2%
10,000 – 24,999 pop	58	918,575	10.9%
25,000 – 99,999 pop	35	1,611,339	19.2%
More than 100,000 pop	10	3,994,932	47.6%
Total	1108	8,318,501	

Montréal	1 777 058	Sherbrooke	165 859
Québec	543 095	Lévis	146 183
Laval	433 990	Saguenay	144 888
Gatineau	284 373	Trois-Rivières	137 026
Longueuil	246 899	Terrebonne	115 561

3

Québec 🗄 🚼

#### Variation in Québec GHG Emissions, Fossil Energy Consumption, Population and GDP: 1990-2016



4







# Discussion

# Thank you!

### Cities as Clean Energy Leaders, Innovators and Practitioners March 15, 2019

# **BUILDINGENERGY BOSTON**

#### MARCH 14–15, 2019 • WESTIN BOSTON WATERFRONT • NESEA.ORG/BE19

Conference + Trade Show of the Northeast Sustainable Energy Association (NESEA)